

Citation: Aljaberi MA, Alareqe NA, Alsalahi A, Qasem MA, Noman S, Uzir M.UH, et al. (2022) A cross-sectional study on the impact of the COVID-19 pandemic on psychological outcomes: Multiple indicators and multiple causes modeling. PLoS ONE 17(11): e0277368. https://doi.org/10.1371/ journal.pone.0277368

Editor: Muhammad Shahzad Aslam, Xiamen University - Malaysia Campus: Xiamen University -Malaysia, MALAYSIA

Received: June 6, 2022

Accepted: October 26, 2022

Published: November 9, 2022

Peer Review History: PLOS recognizes the benefits of transparency in the peer review process; therefore, we enable the publication of all of the content of peer review and author responses alongside final, published articles. The editorial history of this article is available here: https://doi.org/10.1371/journal.pone.0277368

Copyright: © 2022 Aljaberi et al. This is an open access article distributed under the terms of the Creative Commons Attribution License, which permits unrestricted use, distribution, and reproduction in any medium, provided the original author and source are credited.

Data Availability Statement: Regarding the availability of the datasets that support this study's

RESEARCH ARTICLE

A cross-sectional study on the impact of the COVID-19 pandemic on psychological outcomes: Multiple indicators and multiple causes modeling

Musheer A. Aljaberi^{1,2,3}*, Naser A. Alareqe⁴, Abdulsamad Alsalahi⁵, Mousa A. Qasem⁶, Sarah Noman², Md. Uzir Hossain Uzir⁷, Lubna Ali Mohammed⁸, Zine.El. Abiddine Fares⁹, Chung-Ying Lin¹⁰, Atiyeh M. Abdallah¹¹, Rukman Awang Hamat¹²*, Mohd Dzulkhairi Mohd Rani¹³*

 Faculty of Medicine and Health Sciences, Taiz University, Taiz, Yemen, 2 Department of Community Health, Faculty of Medicine and Health Sciences, Universiti Putra Malaysia, Serdang, Malaysia, 3 Faculty of Nursing and Applied Sciences, Lincoln University College, Petaling Jaya, Malaysia, 4 Department of Educational Psychology, Faculty of Education, Taiz University, Taiz, Yemen, 5 Department of Pharmacology, Faculty of Pharmacy, Sana'a University, Sana'a, Yemen, 6 Department of Pharmaceutical Technology, Faculty of Pharmacy, University of Malaya, Kuala Lumpur, Malaysia, 7 Faculty of Business Economics and Social Development, Universiti Malaysia Terengganu, Kuala Terengganu, Terengganu, Malaysia, 8 Faculty of Social Science, Arts, and Humanities, Lincoln University College, Petaling Jaya, Malaysia, 9 Psychological and Educational Research Lab, Department of Psychology, University of Djillali Liabes, Sidi Bel Abbes, Algeria, 10 Institute of Allied Health Sciences, College of Medicine, National Cheng Kung University, Tainan, Taiwan, 11 Department of Biomedical Sciences, College of Health Sciences, QU-Health, Qatar University, Doha, Qatar, 12 Department of Medical Microbiology, Faculty of Medicine and Health Sciences, Universiti Putra Malaysia, Serdang, Malaysia, 13 Department of Primary Health Care, Faculty of Medicine and Health Sciences, Universiti Sains Islam Malaysia, Nilai, Malaysia

* drdzulkhairi@usim.edu.my (MDMR); rukman@upm.edu.my (RAH); musheer@upm.edu.my (MAA)

Abstract

Although the psychological impact of coronavirus disease 2019 (COVID-19) has been evaluated in the literature, further research is needed, particularly on post-traumatic stress disorder (PTSD) and psychological outcomes, is needed. This study aims to investigate the effect of the COVID-19 pandemic on psychological outcomes (depression, anxiety, and insomnia). A crosssectional study using an online survey was conducted using the following instruments: Impact of Event Scale-Revised (IES-R), Patient Health Questionnaire-9 (PHQ-9), Generalized Anxiety Disorder (GAD-7), and Insomnia Severity Index (ISI). Confirmatory factor analysis (CFA), structural equation model (SEM), multiple indicators and multiple causes (MIMIC) modeling, and differential item functioning (DIF) were performed to analyze the collected data. According to the results, participants with PTSD (n = 360) showed a higher level of depression, anxiety, and insomnia than those without PTSD (n = 639). Among the participants, 36.5% experienced moderate to severe symptoms of depression, and 32.6% had mild depressive symptoms. Moreover, 23.7% of participants experienced moderate to severe anxiety symptoms, and 33.1% had mild anxiety symptoms. In addition, 51.5% of participants experienced symptoms of insomnia. In conclusion, the PTSD caused by COVID-19 is significantly associated with depression, anxiety, and insomnia at the level of latent constructs and observed variables.

findings, we indicated in the consent form for the participants that their response is confidential and will protect throughout the data collection and analysis to guarantee data integrity and privacy. We have also stated that the data is for exclusive scientific use, only for research and academic purposes upon request. Therefore, for interested researchers to apply to gain access to the data, the data can be accessed upon reasonable request for academic and research use from the following Institution details as follows: Institution Name: Taiz University Country: Yemen Address: P.O.Box 6803, Taiz / Ta'izz Email: President.office@taiz.edu.ye Phone Number: +9674242175 We thank you again for your great efforts in handling and reviewing our manuscript, highly appreciated. Sincerely yours.

Funding: The author(s) received no specific funding for this work.

Competing interests: The authors have declared that no competing interests exist.

Abbreviations: COVID-19, Coronavirus disease 2019; PTSD, post-traumatic stress disorder; IES-R, Impact of Event Scale-Revised; PHQ-9, by Patient Health Questionnaire-9; GAD-7, Generalized Anxiety Disorder; ISI, Insomnia Severity Index; CFA, Confirmatory Factor Analysis; SEM, Structural Equation Modeling; MIMIC, Multiple Indicators and Multiple Causes; DIF, Differential Item Functioning; SARS, Severe Acute Respiratory Syndrome; MERS, Middle East Respiratory Syndrome; DASS-21, Depression, Anxiety and Stress Scale-21; MCMI, Multiple Causes and Multiple Indicators; CFI, Comparative Fit Index; IFI, Incremental Fit Index; TLI, Tucker Lewis Index; SRMR, Standardized Root Mean Residual; RMSEA, the Root Mean Squared Error of Approximation; C.R. critical ratio.

Introduction

The coronavirus disease 2019 (COVID-19) pandemic continues to be an extreme health emergency [1] because the number of infected people exceeds 600 million confirmed cases of COVID-19, including more than 6 million deaths worldwide up to October 12, 2022 [2]. Moreover, COVID-19 has caused disorder on the world's healthcare infrastructure, daily wellbeing and routine, business, transportation, lifestyle, freedom of movement, education, distribution of medical properties, and economy [3–10]. For these reasons, it is critical to understand how the population has responded to this significant crisis [9]. In the areas affected by the Severe Acute Respiratory Syndrome (SARS) pandemic, moderate to severe PTSD was observed [11]. Similarly, the impact of Middle East Respiratory Syndrome (MERS), H1N1 influenza (swine flu), and Ebola pandemics on psychological health, such as depression and substance abuse, have been documented [11].

The COVID-19 pandemic provoked psychological distress among the general population [12–18]. It has been reported that 71% out of 4615 participants experienced psychological distress [19]. Furthermore, previous studies on healthcare workers reported that frontline healthcare professionals' anxiety, depression, and secondary traumatization scores on COVID-19 were considerably higher than those of other health professionals or non-medical professionals [20–22]. Moreover, healthcare practitioners, who were afraid of being infected with COVID-19, felt stigmatized and experienced significant levels of anxiety, depressive symptoms, and sleep disorders. In addition, poor sleep quality was linked to high anxiety and depression symptoms in the general population and healthcare workers [23–29]. In line with this, others have reported that academicians have high stress, anxiety, and distress frequency. At the same time, out of 349 physicians, 47.9% reported anxiety symptoms [30].

On the other hand, COVID-19 exacerbated the psychological symptoms in people with mental health problems [31–33]. Psychiatric patients, for example, scored considerably higher on the overall IES-R, DASS-21 depression, anxiety, and stress subscales during the peak of the COVID-19 pandemic with strict lockout measures. More than 25% of psychiatric patients were found to have PTSD-like symptoms with moderate to severe sleeplessness. They had a significantly higher rate of moderate to severe clinical insomnia than healthy controls [33]. In addition, the experience of being isolated may be harmful since the data revealed that many people suffer from various long-term mental health issues [11, 31].

A few studies have been conducted about COVID-19's psychological impact on the general population [17, 33-38]. Furthermore, previous studies have indicated a broad spectrum of psychological effects on people during the COVID-19 pandemic at the individual, community, and worldwide levels [14, 34, 39]. Therefore, there is an imperative need to have high-quality data examining the psychological impacts of the COVID-19 pandemic in the general population [39-41]. Although the conducted studies focused on measuring the effects of the COVID-19 pandemic on psychological health, additional evidence is needed to fill up the gap regarding the applicable measurement scales and instruments to measure post-traumatic stress disorder (PTSD) and some psychological outcomes (e.g., depression, anxiety, and insomnia) of COVID-19 worldwide [5, 6, 15, 42]. As a result, the current study aims to conduct an advanced psychometric analysis to examine the impact of the COVID-19 pandemic on psychological outcomes (depression, anxiety, and insomnia), taking into account the presence or absence of PTSD. Moreover, the current study aims to identify the differences in psychological impacts (depression, anxiety, and insomnia) among participants with and without PTSD as latent factors and items within the Multiple Causes and Multiple Indicators (MCMI) and Differential Item Functioning (DIF) framework.

Materials and methods

Study design and setting

A cross-sectional study using an online questionnaire was carried out to measure the psychological response during the COVID-19 pandemic. Based on a covariance matrix analysis, this study fulfilled the descriptive and correlational casualty design criteria. The data of the study was collected from 20 countries through an electronic survey.

Ethics and consent statement

The Taiz university research ethics committee approved the study with the ethical approval reference number: Taiz/RSCGS/2020/03/26/0236. All participants signed an electronic informed consent that included information on the purpose of the study, the methods, the advantages of participation, the voluntary involvement, and the researchers' contact information. The researchers of this study confirm that all methods related to the human participants were performed following the Declaration of Helsinki.

Participants and procedure

A total of 999 individuals from 20 countries (Fig 1) participated in this study using convenience sampling. Specifically, the study participants were recruited using social media; WhatsApp, Facebook, and emails from 01/04/2020 to 16/05/2020 using an online survey. Due to the lockdown, movement control order, the spread of COVID-19, and infection control, physical distribution and face-to-face contact were not possible [33, 43]. A Google Form was used to generate an electronic survey sent later via a hyperlink to collect the data. The participants' confidentiality was protected throughout the data collection and analysis to guarantee data integrity. Before the data collection procedures, all participants were briefed via an

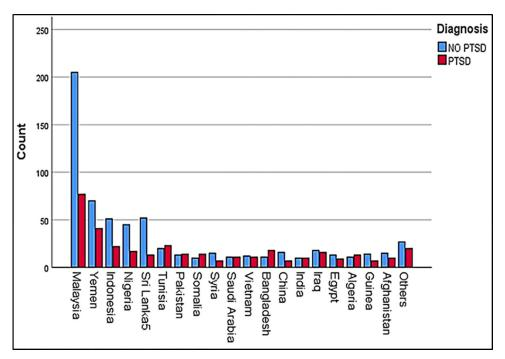


Fig 1. Lists of countries involved in the present study.

introduction page of the Google Form about the purpose of the study, data privacy, and its exclusive scientific use, submitted their informed consent, and for any clarification about the questionnaire. Participants were requested to engage in the study willingly (i.e., they had to provide an e-consent before they began the survey), and 999 out of 1020 participants agreed to participate.

Variables and instruments

The survey was divided into socio-demographic data, and COVID-19-related data, which were specifically constructed was explicitly constructed for this study using a validated and reliable questionnaire that included the IES-R, PHQ-9, GAD-7, and ISI. The Impact of Event Scale-Revised (IES-R) was used to assess PTSD caused by COVID-19. The IES-R is a self-administered questionnaire that has been well-validated in different regions worldwide to measure the level of psychological impact within two weeks of being exposed to a public health crisis. The scale consists of 22 items categorized into three subscales: avoidance, intrusion, and hyperarousal [15, 44]; S4 Table presents IES-R items and symbols for Covid-19. The overall IES-R mean score was classified into four categories; 0–23 (normal), 24–32 (mild psychological impact), 33–36 (moderate psychological impact), and >37 (severe psychological impact) [45]. According to the categories, we further divided the participants into two groups: those without PTSD (score ranging from 0 to 23) and those with PTSD (score more than 23).

The Patient Health Questionnaire-9 (PHQ-9) was used to assess depression. The PHQ-9 is a 9-item self-report instrument for screening, monitoring, diagnosing, and measuring the depression severity of [46]. The PHQ-9's psychometric properties have already been established in Chinese populations [47]. Recent studies by Civantos et al. and Kroenke et al. [30, 46], defined the symptoms of depression as a total score of \geq 5 points on the PHQ-9. A cut-off of \geq 10 indicated a possible major depression, with a sensitivity of 80.0% and specificity of 92.0%. The participants' response rate options were categorized as follows: 0 = "not at all", 1 = "several days", 2 = "more than half the days" and 3 = "nearly every day". The overall score varied from zero to 27 with a higher score indicating more self-reported depression [48, 49]. The PHQ-9 total scores were grouped into four categories: 0–4 (normal), 5–9 (mild depressive disorder), 10–14 (moderate depressive disorder), 15–19 (moderately severe depressive disorder), and 20–27 (severe depressive disorder) [50].

The 7-item Generalized Anxiety Disorder (GAD-7) Scale was used to evaluate anxiety symptoms during the previous two weeks. The GAD-7 has already been used and proven to be a reliable measure for measuring anxiety symptoms [23, 30, 51, 52]. The GAD-7 Scale scores ranged from 0–21, and a score of 10 was reported to be the endpoint for detecting cases of GAD-7 \geq 10 (high anxiety). The scores were grouped into four categories: normal (0–4), mild (5–9), moderate (10–14), and severe (15–21) [23, 30].

Insomnia was assessed using the Insomnia Severity Index (ISI) [53, 54]. The 7-item self-report index ranged from 0–28 and was used by the scoring system to evaluate the severity of insomnia as follows: no significant insomnia (0–7), subthreshold insomnia (8–14), moderately severe insomnia (15–21), and severe insomnia (22–28) [33, 43, 55].

Data processing and analysis

Descriptive statistics were firstly carried out to understand the present sample's demographic characteristics and the scores of the tested constructs, including Impact of Event Scale-Revised (IES-R) for COVID -19 (Intrusion, Avoidance, and Hyperarousal) and Psychological Out-comes (Depression, anxiety, and insomnia). All items were normally distributed, and the

overall reliabilities for each dimension and each item were above average, with 0.70 to reach 0.90 as a slightly excellent degree (<u>S1</u> and <u>S2</u> Tables).

Structural Equation Model (SEM) and Confirmatory factor analysis (CFA) were used with their model-data fit assessed using several approximate fit indices, including Comparative Fit Index (CFI), Incremental Fit Index (IFI), Tucker Lewis Index (TLI), Standardized Root Mean Residual (SRMR), and the Root Mean Squared Error of Approximation (RMSEA) with a confidence interval of lower and upper limits. Good model-data fit was based on the RMSEA and CFI values of 0.06 or less and 0.95 or above, respectively [5, 56–59]. The acceptable model-data fit was assessed by RMSEA values of 0.08 and CFI values of 0.90 [60]. In contrast, the perfect model-data fit was assessed by RMSEA values of 0.000 and CFI values of 1.000. SRMR, IFI, and TLI values were conducted with a similar rate to RMSEA and CFI. Statistical significance was tested based on a critical ratio (CR) above 1.964 and a p-value less than 0.05 [61, 62]. Factor loading was preferred at 0.60, and if its value was less than 0.60, it was removed.

Multiple Indicators and Multiple Causes (MIMIC), a particular and essential application of SEM in study validation, allows for the investigation of multi-group variations on a latent construct [63, 64]. According to the membership group interpretation method, a significant positive regression coefficient indicates a better value for one group's specific component. A significant negative regression coefficient more excellent value for one group's component. On the other hand, a significant negative regression coefficient implies a lower value on the specific factor for another group. The measurement set detected Differential Item Functioning (DIF) in observed indicators of latent variables [65].

The Differential Item Functioning (DIF) is used to determine if an assessment has a systematic bias due to construct-irrelevant variables. DIF depicts that the degree of performance on a given item is systematically varied. For example, the DIF is proved when examinees in subgroups (e.g., race/ethnicity, gender, socioeconomic status) with the same level of latent qualities have different probabilities of responding correctly to a particular item [66]. Therefore, the MIMIC confirmatory factor analysis was used in this study to examine DIF in polytomous items, which are commonly used in educational assessments (e.g., constructed-response items) and psychological inventories (e.g., Likert-type items and rating scale items) [67]. In a simple MIMIC model, one latent factor is regressed on an observable grouping variable to allow for group means differences on the factor. An item is assessed for DIF by regressing it (i.e., replies to it) on the grouping variable. If a group association significantly predicts item responses after controlling for group mean differences on the factor, there is evidence of different functioning [68]. The MIMIC method with a pure anchor (denoted as M-PA) was conducted for this research. M-PA means where all items are studied except Item 1, which is the anchored item [67]. When an item on a test has distinct measuring qualities for one group of people versus another, regardless of the group-mean differences on the variable under investigation, this is known as DIF. DIF identification is crucial since it can lead to incorrect assumptions or judgements concerning group variances, as well as invalidate procedures for determining conclusions about an individual. The MIMIC model was also used to examine differences in the scores of the three-factor model of psychological outcomes, depression, anxiety, and insomnia, comparing people with and without PTSD. Different codes denoted group membership: 0 = participants who did not have PTSD (a reference group), and 1 = those who did (a focal group).

Results

Demographic results

A total of 999 Participants from 20 countries completed the survey. Malaysia, Yemen, Indonesia, Nigeria, and Sri Lanka had the highest number of participants, followed by other countries

Table 1. Socio-demographic characteristics of participants (N = 999).

	n	%	PTSD E	Diagnosis	
			NO	YES	
PTSD					
Participants with No PTSD (Reference group)	639	64.0	-	-	
Participants with PTSD (Focal group)	360	36.0			
Gender					
Female	554	55.5	357 (64.4%)	197 (35.6%)	
Male	445	44.5	282 (63.4%)	163 (36.6%)	
Age					
18–25	242	24.2	141(58.3%)	101(41.7%)	
26-35	403	40.3	262(65.0%)	141(35.0%)	
36-45	254	25.4	163(64.2%)	91(35.8%)	
46-75	100	10	73 (73.0%)	27(27.0%)	
Marital Status					
Single	464	46.4	280 (60.3%)	184 (39.7%)	
Married	496	49.6	335 (67.5%)	161 (32.5%)	
Engaged	27	2.7	16 (59.3%)	11 (40.7%)	
Divorced	12	1.2	8 (66.7%)	4 (33.3%)	
Employment Status					
Students	551	55.2	322 (58.4%)	229(41.6%)	
Healthcare workers	53	5.3	44 (83.0%)	9 (17.0%)	
Educational profession	230	23.0	157 (68.3%)	73 (31.7%)	
Administrative professional	56	5.6	40 (71.4%)	16 (28.6%)	
Others	109	10.9	76 (69.7%)	33 (30.3%)	
Education level					
High school equivalent	31	3.1	23 (74.2%)	8 (25.8%)	
Bachelor	285	28.5	186 (65.3%)	99 (34.7%)	
Diploma	79	7.9	56 (70.9%)	23 (29.1%)	
Master	367	36.7	234 (63.8%)	133 (36.2%)	
PhD	237	23.7	140 (59.1%)	97(40.9%)	

https://doi.org/10.1371/journal.pone.0277368.t001

(Fig 1). In this study, Females (n = 554; 55.5%) were slightly higher than males (n = 445; 45.5%), 35.6% of whom experienced PTSD compared to 36.6% of males. Generally, 64% of the total participants (n = 639) did not have PTSD symptoms. The results revealed that the participants' average age was 33.06, Std. D = 9.3; distributed according to the following age categories: 403 (40.3%) aged 24–35 years and 141 (35.0%) of them experienced PTSD, 254 (25.4%) aged 36–45 years and 91(35.8%) of them diagnosed with PTSD, 242 (24.2%) aged 18–25 years and 101(41.7%) of them experienced PTSD, and 100 (10%) aged 46–75 years and 27(27.0%) of them diagnosed with PTSD. Regarding marital status, 46.4% of participants were single, while 49.6% were married. The majority of the participants (n = 551; 55.2%) were students, followed by participants who work in an educational profession (n = 230; 23%). In terms of education level, the majority (n = 604; 60.5%) of the participants held a postgraduate qualification (master's or Ph.D. degrees) (Table 1).

As shown in <u>S1 Table</u>, the overall mean score of intrusion, avoidance, and hyperarousal dimensions of the IES-R scale were 0.90, 1.07, and 0.91, respectively, with a standard deviation of ± 1.045 , ± 1.15 , and ± 1.12 . Moreover, as shown in Table 2, 639 (64.0%) of the participants experienced a normal level of impact events of COVID-19, whereas the remaining 360 (36.0%) experienced a mild to severe impact. The overall means of depression, anxiety, and insomnia

Levels	Frequency (n)	Percent (%)	
IES-R Levels			
0–23 (normal)	639	64.0	
24-32 (mild psychological impact)	146	14.6	
33–36 (moderate psychological impact)	41	4.1	
>37 (severe psychological impact)	173	17.3	
Depression Levels			
(0-4) No Symptoms	308	30.8	
(5–9) Mild Depressive Symptoms	326	32.6	
(10-14) Moderate Depressive Symptoms	179	17.9	
(15-19) Moderately Severe Depression	104	10.4	
(<20) Severe Depression	82	8.2	
Anxiety Levels			
(0–4) normal	431	43.1	
(5–9) mild	331	33.1	
(10–14) moderate	145	14.5	
(15–21) severe	92	9.2	
Insomnia Levels			
0–7 = No clinically significant insomnia	484	48.4	
8–14 = Sub-threshold insomnia	312	31.2	
15–21 = Clinical insomnia (moderate severity)	162	16.2	
22–28 = Clinical insomnia (severe)	41	4.1	

Table 2. Levels of the psychological impact of COVID-19, depression, anxiety, and insomnia (N = 999).

were 0.86, 0.907, and 1.27, respectively, with a standard deviation of ± 0.94 , ± 0.932 , and ± 1.13 (S2 Table). As shown in Table 2, 308 (30.8%) reported no depression symptoms among the participants. In comparison, 691 (69.2%) reported mild to severe depression, and 431 (43.1%) out of all participants had no anxiety, while 568 (65.9%) had mild to severe anxiety. Regarding insomnia, the results demonstrated that 484 (48.4%) of the participants reported no clinically significant insomnia, and 515 (51.6%) reported sub-threshold insomnia to severe clinical insomnia (Table 2).

Psychometric findings

Impact of Event Scale-Revised (IES-R) for COVID-19. In the first order for the original model of Impact of Event Scale-Revised for COVID-19 with three dimensions: intrusion with 8 items, avoidance with 8 items, and hyperarousal with 6 items could not achieve the satisfactory fit indices (CFI = 0.853, IFI = 0.854, TLI = 0.835, SRMR = 0.057, RMSEA = 0.092) (Fig 2). After deleting six items for the reasons of non–positive variance, the goodness of fit statistics was reasonable (CFI = 0.935, IFI = 0.935, TLI = 0.923, SRMR = 0.067, RMSEA = 0.070). Three dimensions of IES-R for COVID-19: intrusion, avoidance, and hyperarousal, were statistically significant (*T*-value \geq 1.964 and *p*-value \leq 0.001). The positive correlation values ranged from 0.97 to 0.77, and the unstandardized estimation for all Impact of Event Scale-Revised items for COVID-19 was statistically significant (*T*-value \geq 1.964 and *p*-value \geq 1.964 and *p*-value \leq 0.001). Moreover, the standardized estimate of Factor Loading was equal to or greater than 0.60 as sufficient loading. The sufficient rate of average variance extracted (AVE) was greater than 0.50, and excellent composite reliability coefficients were above 0.70, reflecting the convergent validity of IES-R for COVID-19 (Fig 2 and S1 Table).

Depression, anxiety, and insomnia. One item of the depression factor (Item 9) was below 0.60, so it was removed. Subsequently, the goodness of fit statistics was reasonable

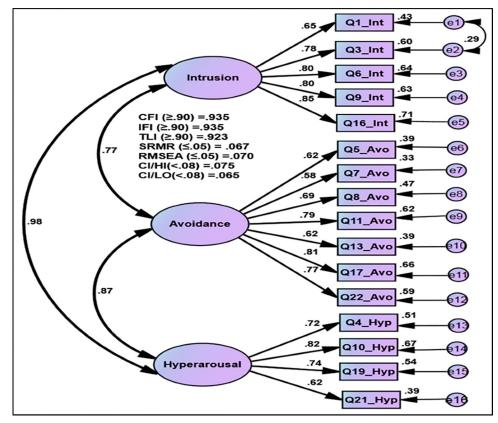


Fig 2. Confirmatory Factor Analysis (CFA) for IES-R for COVID-19.

(CFI = 0.929, IFI = 0.929, TLI = 0.920, SRMR = 0.048, RMSEA = 0.067) (Fig 3). The three factors of psychological outcomes: depression, anxiety, and insomnia, and the unstandardized estimation for all items were statistically significant (*T*-value \geq 1.964 and *p*-value \leq 0.001). The positive values of correlation ranged from 0.79 to 0.61. The standardized estimation of Factor Loading was above 0.60 as sufficient loading (Fig 3 and S1 Table). The sufficient rate of average variance extracted (AVE) was above 0.50 except for depression (0.48), and the excellent coefficients of composite reliability of above 0.70 were obtained, indicating convergent validity of psychological outcomes.

The effect of IES-R for Covid-19 on psychological outcomes

Model 1: IES-R for Covid-19 and psychological outcomes. The mean, standard deviation, skewness, kurtosis, and correlation of hypothesized model of IES-R for COVID-19 and psychological outcomes are illustrated in Table 4. Error terms were correlated between anxiety and insomnia to reach excellent goodness of fit statistics. Subsequently, the goodness of fit statistics were reasonable (CFI (≥ 0.90) = 0.995, IFI (≥ 0.90) = 0.995, TLI (≥ 0.90) = 0.989, SRMR (≤ 0.08) = 0.0153, RMSEA (≤ 0.08) = 0.051, CI/HI (< 0.08) = 0.030, and CI/LO (< 0.08) = 0.073) (Fig 4). The results demonstrated a positive correlation between IES-R for COVID-19 (intrusion, avoidance, and hyperarousal) and psychological outcomes (depression, anxiety, and insomnia). They were statistically significant (*T*-value \geq 1.964 and *p*-value \leq 0.001, R = 0.71) (Fig 4 and Table 3).

The unstandardized estimation for all dimensions of IES-R for COVID-19 (intrusion, avoidance, and hyperarousal) and psychological outcomes (depression, anxiety, and insomnia)

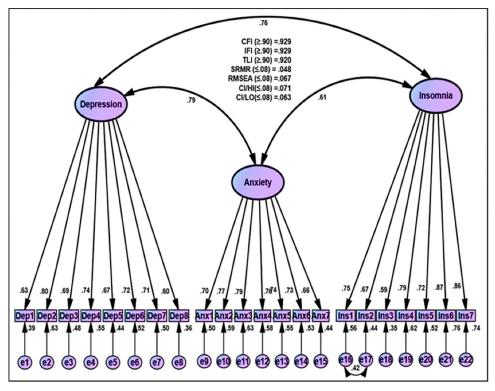


Fig 3. CFA for psychological outcomes (Depression, anxiety, and insomnia).

was found to be statistically significant (*T*-value \geq 1.964 and *p*-value \leq 0.001). Furthermore, the standardized factor loading estimations are excellent (above 0.70) (Fig 4 and Table 4).

Model 2: Structural model for the effect of IES-R for Covid-19on psychological outcome. The results showed that the IES-R for COVID-19 (intrusion, avoidance, and hyperarousal) was positively associated with psychological outcomes (depression, anxiety, and insomnia) and this hypothesis was statistically significant (b = 1.114, SE = 0.054, *T*value = 20.556 (\geq 1.964) and *p*-value = 0.001 (\leq 0.001), β = 0.715 and η = 0.51) (Fig 4).

Fig 5 presents the hypothesized model of IES-R for COVID-19 as individual factors (intrusion, avoidance, and hyperarousal) and psychological outcomes as individual factors

l able 4.	Parameters of	IES-R for	Covid-19	and psychol	logical outco	omes.

Latent Variables	Factor	В	SE	CR	р	λ	SMC
IES-R for Covid-19	Intrusion	1.000	-	-	-	0.838	0.702
	Avoidance	1.219	0.045	27.110	***	0.750	0.563
	Hyper-arousal	0.843	0.024	34.703	***	0.933	0.870
Psychological Outcome	Depression	1.000	-	-	-	0.852	0.726
	Anxiety	0.845	0.032	26.169	***	0.841	0.707
	Insomnia	0.923	0.036	25.426	***	0.821	0.675
Correlation	F1-F2	14.522	0.965	15.050	***	0.715	0.511
	е5-еб	-4.421	0.729	-6.064	***	-0.400	0.160

B = unstandardized estimates, S.E = Stander Error, C.R = Critical Ratio, P = probability, λ = loading, SMC = Squared Multiple Correlation, F1 = IES-R for Covid-19, F2 = Psychological Outcome

*** = significance at 0.001.

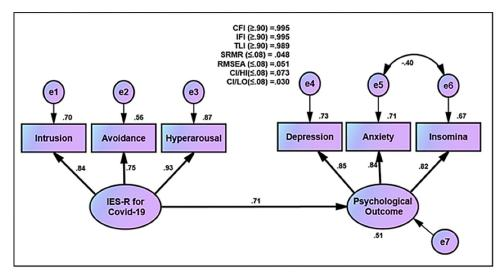


Fig 4. Effect of IES-R for Covid-19 on psychological outcomes.

(depression, anxiety, and insomnia), which achieved perfect fit goodness statistics after correlating exogenous and endogenous factors error terms. The goodness of fit statistics was highly reasonable (CFI (≥ 0.90) = 0.1000, IFI (≥ 0.90) = 1.000, TLI (≥ 0.90) = 1.004, SRMR (≤ 0.08) = 0.001, RMSEA (≤ 0.08) = 0.000, CI/HI (< 0.08) = 0.032, and CI/LO (< 0.08) = 0.000) (Fig 5). The results demonstrated that the intrusion, avoidance, and hyperarousal significantly and positively affected psychological outcomes, depression, anxiety, and insomnia. As a result, people who experienced intrusion/ avoidance/ hyperarousal as the impact of COVID-19 would be subjected to depression, anxiety, and insomnia with effect sizes of 0.34, 0.36, and 0.30, respectively, with a large effect size (above 0.25) (Fig 5 and Table 5).

Differences between psychological distress (depression, anxiety, and insomnia) between groups with and without PTSD. A path diagram of the MIMIC model results of the threefactor model of psychological outcomes is given in Fig 6. Correlated error terms among the three-factor model were conducted based on essential requirements of the MIMIC model. Goodness of Fit indices in the proposed MIMIC model were acceptable (CFI = 0.929, IFI = 0.920, TLI = 0.929, SRMR = 0.046, RMSEA = 0.065) (Figs 6 and 7).

The results in the mean structure case are reflected in the regression of the latent three factors on group differences. Negative coefficients indicated that participants without PTSD scored lower and had a negative effect on depression, anxiety, and insomnia compared to participants with PTSD, who scored higher with positive coefficients (Fig 7 and Table 6). Table 6

	1	2	3	4	5	6	Skewness	Kurtosis		
Intrusion	1.00						1.029	0.794		
Avoidance	0.623	1.00					1.175	1.150		
Hyperarousal	0.779	0.705	1.00				0.804	0.060		
Depression	0.513	0.451	0.568	1.00			0.736	-0.122		
Anxiety	0.560	0.424	0.566	0.71	1.00		0.868	0.276		
Insomnia	0.475	0.425	0.534	0.70	0.567	1.00	0.736	-0.230		
Mean	5.07	3.35	7.36	8.07	8.63	8.93				
Std. Deviation	4.31	3.26	5.86	5.65	6.60	6.32				

Table 3. Descriptive statistics and correlation matrix for IES-R for Covid-19 and psychological outcomes (Depression, anxiety, and insomnia).

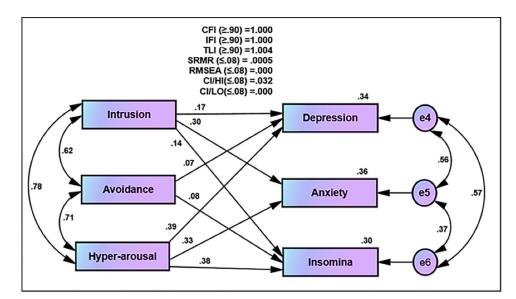


Fig 5. Effect of IES-R for Covid-19 on psychological outcomes (individual factors).

shows the unstandardized and standardized coefficients, as well as inferential statistics (i.e., T-values and P-values). The findings indicated that participants without PTSD were negatively rated and scored lower, on the mentioned factors, than those who experienced PTSD.

Moreover, to analyze the equality and differences between participants with and without PTSD groups on the score of each item of the three-factor model of the psychological outcomes, several paths via arrows were linked from the membership group to each item, with the exception of fixed items from latent variable to that item (e.g., Dep1, Anx1, and Ins1) based on procedures of DIF (Figs 8 and 9). These procedures were performed within the framework of the MIMIC model. Goodness of fit indices in MIMIC model obtained plausible rate (CFI = 0.932, IFI = 0.932, TLI = 0.916, SRMR = 0.044, RMSEA = 0.066) (Figs 8 and 9). Regarding the Structural Component of MIMIC of DIF, participants without PTSD obtained nega-tively lower scores (Fig 8 and Table 7). In contrast, participants with the PTSD group in terms of latent traits of depression, anxiety, and insomnia had higher scores with a positive direction (Fig 9 and Table 7).

Table 5. Parameters of impact of Covid-19 based on IES-R on individual psychological outcom	ies.
---	------

-										
Individual psychological outcomes	IES-R for Covid-19	В	SE	CR	р	λ	η			
Depression	Intrusion	0.255	0.063	4.014	***	0.166	0.34			
Depression	Avoidance	0.082	0.034	2.396	0.017	0.073				
Depression	Hyperarousal	0.783	0.090	8.715	***	0.387				
Anxiety	Intrusion	0.398	0.053	7.487	***	0.303	0.36			
Anxiety	Hyperarousal	0.572	0.070	8.152	***	0.330				
Insomnia	Intrusion	0.199	0.063	3.168	0.002	0.136	0.30			
Insomnia	Avoidance	0.081	0.038	2.125	0.034	0.075				
Insomnia	Hyperarousal	0.728	0.090	8.043	***	0.376				

 $B = unstandardized \text{ estimates, S.E} = Stander Error, C.R = Critical Ratio, P = probability, \lambda = loading, \eta = Effect Size$

*** = significance at 0.001

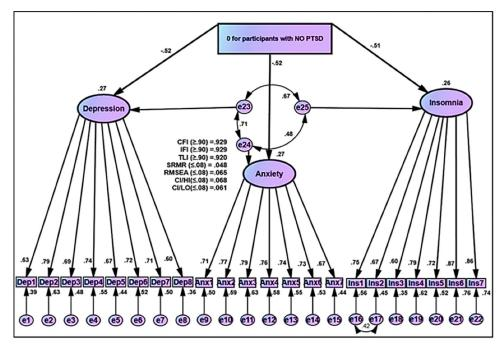


Fig 6. MIMIC model for participants without PTSD based on IES-R for Covid-19 on psychological outcomes (Depression, anxiety, and insomnia).

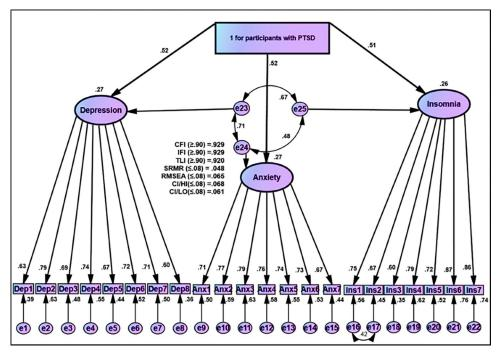


Fig 7. MIMIC model for participants with PTSD based on IES-R for Covid-19 on psychological outcomes (Depression, anxiety, and insomnia).

		Unstandardized coefficient	S.E	T	Standardized coefficient	Р
Depression	No PTSD	-0.677	0.047	-14.435	0.518	0.27
	PTSD	0.677	0.047	14.435	0.518	0.27
Anxiety	No PTSD	-0.750	0.049	-15.390	0.518	0.27
	PTSD	0.750	0.049	15.390	0.518	0.27
Insomnia	No PTSD	-0.950	0.059	-16.144	0.509	0.26
	PTSD	0.950	0.059	16.144	0.509	0.26
	Anxiety	Anxiety No PTSD PTSD PTSD PTSD Insomnia No PTSD	Depression No PTSD -0.677 PTSD 0.677 Anxiety No PTSD -0.750 PTSD 0.750 Insomnia No PTSD -0.950	Depression No PTSD -0.677 0.047 PTSD 0.677 0.047 Anxiety No PTSD -0.750 0.049 PTSD 0.750 0.049 PTSD 0.750 0.049 Insomnia No PTSD -0.950 0.059	Depression No PTSD -0.677 0.047 -14.435 PTSD 0.677 0.047 14.435 Anxiety No PTSD -0.750 0.049 -15.390 PTSD 0.750 0.049 15.390 Insomnia No PTSD -0.950 0.059 -16.144	Depression No PTSD -0.677 0.047 -14.435 0.518 PTSD 0.677 0.047 14.435 0.518 Anxiety No PTSD -0.750 0.049 -15.390 0.518 PTSD 0.750 0.049 15.390 0.518 Insomnia No PTSD -0.950 0.059 -16.144 0.509

Table 6. Parameters of Multiple Indicators and Multiple Causes (MIMIC) model.

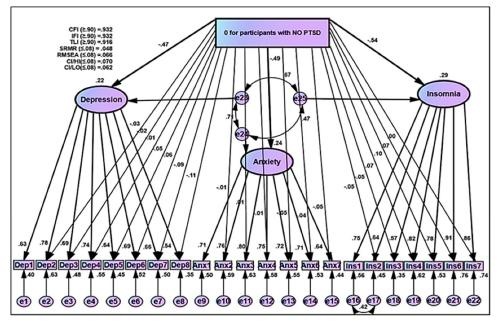
B = unstandardized estimates, S.E = Standard Error

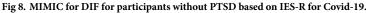
https://doi.org/10.1371/journal.pone.0277368.t006

Discussion

Several pieces of data indicated that the COVID-19 pandemic has had substantial psychological consequences. According to recent research, the COVID-19 pandemic is associated with distress, anxiety, sadness, and insomnia in the general population worldwide [18]. In addition, the mental health sequelae of the pandemic are likely to last for months or even years and might peak later than the time of the actual pandemic outbreak. Thus, further research is needed to determine how the mental health consequences of the COVID-19 pandemic can be reduced during and after the outbreak [10, 18, 19, 22, 26, 28, 41, 50, 55]. Therefore, this study aimed to investigate the psychological impact of the COVID-19 pandemic on the overall population in multi-countries during its initial phase.

Our socio-demographic data indicated that participants without PTSD rated higher (n = 639; 64%) than participants with PTSD (n = 360; 36.0%), which means that the PSTD symptoms of the COVID-19 pandemic were lower than those recently reported by Pazmino Erazo et al. which displayed a higher rate of PSTD symptoms (43.8%) [27]. In addition, the 22-item IES-R scoring diagnosis of PTSD found that males rated (36.6%) higher than females





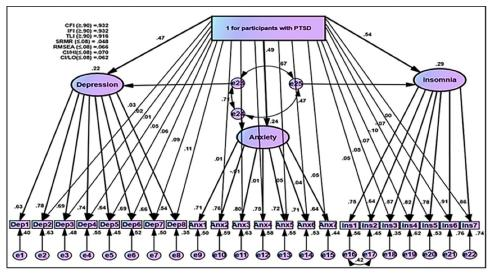


Fig 9. MIMIC for DIF for participants with PTSD based on IES-R for Covid-19.

(35.6%). Contrary to our findings, Wang et al. reported that the pandemic's psychological impact on females was more significant than on males [34]. Accordingly, the results revealed that group scores of participants without PTSD (Fig 6) were less negative in terms of the psychological effects such as insomnia, depression, and anxiety than participants with PTSD who scored high with positive coefficients (Fig 7). In consistent with this, the findings of the current study indicated that participants with PTSD scored higher in depression, anxiety, and insomnia than those without PTSD. The current study findings are in line with a previous study conducted by Janati Idrissi et al., who reported that 35.6% of participants had symptoms of depression [28]. However, Choi et al. found that only 19% of respondents had depression (PHQ-9 score \geq 10), presenting approximately half of the percentages found in the current study [50]. Also, Alkhamees et al. revealed that 16.4% of participants had severe depressive symptoms, slightly less than half of the percentage found in the cOVID-19 pandemic. The authors indicated that 46.2% of participants experienced symptoms of depression [26].

Concerning anxiety, the results of the current study found that 235 respondents (23.7%) (GAD-7 score \geq 10) had moderate to severe symptoms of anxiety, whereas 331 (33.1%) had mild symptoms of anxiety. However, 431 (43.1%) participants did not experience any anxiety

	Group	В	S.E	Т	р	λ
Depression	No PTSD	-0.622	0.063	-9.855	***	-0.473
	PTSD	0.622	0.063	9.855	***	0.473
Anxiety	No PTSD	-0.722	0.061	-11.791	***	-0.495
	PTSD	0.722	0.061	11.791	***	0.495
Insomnia	No PTSD	-0.964	0.070	-13.853	***	-0.537
	PTSD	0.964	O.070	13.853	***	0.537

Table 7. Parameters of structural component of MIMIC for DIF.

B = unstandardized estimates, S.E = Stander Error, C.R = Critical Ratio, P = probability, λ = loading

*** = significance at 0.001

symptoms. These results indicated that approximately a quarter of the study participants suffered from anxiety symptoms during the COVID-19 pandemic associated with PTSD. In comparison with previous reports, 29.5% of participants experienced anxiety symptoms [28], 14% of respondents had anxiety [50], 13.9% of responses indicated anxiety symptoms [18], and 19% of respondents suffered from anxiety symptoms [26].

Insomnia was one of the psychological impacts of the COVID-19 pandemic. The results of the current study found that 515 (51.5%) of the participants experienced symptoms of insomnia based on the Insomnia Severity Index (ISI) (total score ≥ 8). In addition, 484 (48.4%) of participants reported that they did not experience insomnia symptoms during the pandemic. These results revealed that more than half of the participants who answered the questionnaire had insomnia symptoms. Likewise, Janati Idrissi et al. [28] reported that 56.0% of participants suffered from insomnia symptoms, whereas Zhang et al. [29] inferred that the prevalence rate of insomnia among respondents was 36.1%. The highest prevalence of insomnia suggested that the COVID-19 pandemic substantially impacted the psychological well-being and lifestyle of communities both during and after the pandemic. These results, therefore, supported the association between insomnia, depression, and anxiety.

In groups with PTSD and without PTSD on psychological outcomes as items, DIF results indicated psychological outcomes work equivalently with both groups. Hence, both groups of participants perceived items of psychological outcomes equivalently. These apply to all psychological outcomes (PHQ-9, GAD-7, and ISI), reflecting measurement invariance and three scales' validity. The identical results across the two groups demonstrated that the psychological outcome measurement tools were reliable, well-constructed by professionals, and consistent with earlier research [46, 52, 54].

Two items from PHQ-9 (item7 and 8) and two items from ISI (items 5 and 6) displayed DIF. Differentially functional objects might cause measurement bias; thus, they should be removed or modeled as if they were given to various groups separately. Notably, one apparent technique for eliminating DIF is to amend or remove DIF items from existing scales and test for DIF regularly when new measures are created. Another option for dealing with DIF is to simulate it [68].

Strengths and limitations

This research has the following strengths; the IES-R for COVID-19 is an essential tool for screening distress or traumatic event. validity and utilization of the IES-R and COVID-19 impact are two important contributions. Moreover, the result of the current study provides evidence for the validity of psychological outcomes, particularly those related to depression (PHQ-9), anxiety (GAD-7), and insomnia (ISI). In cross-disciplinary disciplines like mental health, psychology, public health, and medicine, the validation of this research instrument is essential.

Although this research has strengths, it has various limitations: 1) Although participants in this study came from a variety of socio-demographic backgrounds from different countries, the survey items were only administered in English. As a result, some respondents might not have a sufficient level of proficiency in English language to complete the survey. To make sure that the survey questions could be read, we piloted the research. The participants were also told that they could contact the researchers for more information when needed. However, we acknowledged that utilizing psychological tools across cultures can be difficult. Therefore, to prevent any response bias caused by the language barrier in future research, the instruments could be translated into/adapted for use in various languages. 2) Only an online survey was used to collect the data; neither structured nor semi-structured interviews could be conducted

because of the lockdown, the movement control order, and the spread of COVID-19. As a result, it is impossible to guarantee that the participants will take the online survey seriously. Therefore, it is advised that future research use online interviews to make sure that participants pay attention to filling out the survey. Alternatively, some quality control items might be used to verify if participants pay attention to filling out the online survey. 3) this study was performed entirely online. Due to the long working hours, social segregation, and health care professionals' regulations, the cross-sectional design was used. Implementing a longitudinal design to examine the associations between variables under study is suggested for future studies. 4) the results of the current study may not be generalizable due to a lack of a robust sampling frame [39]. However, the researchers opted to conduct the research believing that it is critical to document the secondary traumatization that healthcare providers and the general public went through the COVID phase.

According to the pandemic's trajectory, healthcare professionals' mental health problems may worsen or improve over time. Therefore, further investigation into the long-term psychological repercussions of this group is recommended. This study does not address a number of demographic variables, psychological outcome levels (such as normal, low, moderate, and high), multi-country variables, and other aspects. To test DIF, for instance, the level of gender can be assessed. From the practical perspective, uniform DIF and nonuniform DIF are arguably the most straightforward to perceive within the MIMIC framework; nevertheless, these issues are not extensively covered in the current study, which is regarded as one of the limitations.

Conclusion

According to the results of our study, which included 999 participants from various nations, the IES-R for COVID-19 is strongly associated with psychological outcomes (such as depression, anxiety, and insomnia) with a large effect size. Participants with PTSD performed better than those without it in terms of depression, anxiety, and insomnia. Given the results of the current study, government policymakers and healthcare professionals should be informed of the potential dangers of experiencing psychological health issues during COVID-19. The results of the current study, however, cannot establish a causal association because it used a cross-sectional methodology. Future research, therefore, should focus on identifying the causes of the psychological health issues that COVID-19 participants experience and explore potential treatment options. The conduct of experimental research on hospital sampling with COVID-19 patients or survivors is also suggested for future study.

Supporting information

S1 Checklist. STROBE statement—Checklist of items that should be included in reports of cross-sectional studies.

(DOCX)

S1 Table. Descriptive and confirmatory statistics for events. (DOC)

S2 Table. Descriptive and confirmatory statistics for psychological outcomes. (DOC)

S3 Table. Results of Differential Item Functioning (DIF). (DOC)

S4 Table. Items of IES-R for Covid-19. (DOC)

Author Contributions

- **Conceptualization:** Musheer A. Aljaberi, Naser A. Alareqe, Abdulsamad Alsalahi, Md. Uzir Hossain Uzir, Atiyeh M. Abdallah, Rukman Awang Hamat.
- **Data curation:** Musheer A. Aljaberi, Mousa A. Qasem, Sarah Noman, Md. Uzir Hossain Uzir, Lubna Ali Mohammed, Zine.El.Abiddine Fares.

Formal analysis: Musheer A. Aljaberi, Naser A. Alareqe, Chung-Ying Lin.

- **Investigation:** Musheer A. Aljaberi, Zine.El.Abiddine Fares, Chung-Ying Lin, Atiyeh M. Abdallah, Rukman Awang Hamat, Mohd Dzulkhairi Mohd Rani.
- Methodology: Musheer A. Aljaberi, Naser A. Alareqe, Abdulsamad Alsalahi, Md. Uzir Hossain Uzir, Atiyeh M. Abdallah, Rukman Awang Hamat.

Resources: Lubna Ali Mohammed, Atiyeh M. Abdallah.

Software: Naser A. Alareqe, Chung-Ying Lin.

- Supervision: Musheer A. Aljaberi.
- Validation: Musheer A. Aljaberi, Md. Uzir Hossain Uzir, Chung-Ying Lin, Rukman Awang Hamat.
- Visualization: Musheer A. Aljaberi, Chung-Ying Lin, Rukman Awang Hamat, Mohd Dzulkhairi Mohd Rani.
- Writing original draft: Musheer A. Aljaberi, Naser A. Alareqe, Abdulsamad Alsalahi, Mousa A. Qasem, Sarah Noman, Lubna Ali Mohammed, Atiyeh M. Abdallah, Rukman Awang Hamat.
- Writing review & editing: Musheer A. Aljaberi, Zine.El.Abiddine Fares, Chung-Ying Lin, Rukman Awang Hamat, Mohd Dzulkhairi Mohd Rani.

References

- 1. Wang C, Horby PW, Hayden FG, Gao GF. A novel coronavirus outbreak of global health concern. Lancet. 2020; 395(10223):470–3. https://doi.org/10.1016/S0140-6736(20)30185-9 PMID: 31986257
- WHO. WHO Coronavirus (COVID-19) Emergency Dashboard 2022 [cited 2022 October 14]. Available from: https://covid19.who.int/.
- Kim YJ, Qian L, Aslam MS. The impact of substance use disorder on the mental health among COVID-19 patients: A protocol for systematic review and meta-analysis. Medicine. 2020; 99(46):e23203. https://doi.org/10.1097/MD.00000000023203 PMID: 33181701
- 4. Hamadani JD, Hasan MI, Baldi AJ, Hossain SJ, Shiraji S, Bhuiyan MSA, et al. Immediate impact of stay-at-home orders to control COVID-19 transmission on socioeconomic conditions, food insecurity, mental health, and intimate partner violence in Bangladeshi women and their families: an interrupted time series. The Lancet Global Health. 2020. https://doi.org/10.1016/S2214-109X(20)30366-1 PMID: 32857955
- Fares ZEA, AI-Tammemi AaB, F. Gadelrab H, Lin C-Y, Aljaberi MA, Alhuwailah A, et al. Arabic COVID-19 Psychological Distress Scale: development and initial validation. BMJ Open. 2021; 11(6):e046006. https://doi.org/10.1136/bmjopen-2020-046006
- Abiddine FZE, Aljaberi MA, Gadelrab HF, Lin C-Y, Muhammed A. Mediated effects of insomnia in the association between problematic social media use and subjective well-being among university students during COVID-19 pandemic. Sleep Epidemiology. 2022; 2:100030. https://doi.org/10.1016/j.sleepe. 2022.100030 PMID: 35992212

- Al-Tammemi AaB, Nheili R, Jibuaku CH, Al Tamimi Da, Aljaberi MA, Khatatbeh M, et al. A qualitative exploration of university students' perspectives on distance education in Jordan: An application of Moore's theory of transactional distance. Frontiers in Education. 2022;7. https://doi.org/10.3389/feduc. 2022.960660.
- Mohammed LA, Aljaberi MA, Amidi A, Abdulsalam R, Lin C-Y, Hamat RA, et al. Exploring Factors Affecting Graduate Students' Satisfaction toward E-Learning in the Era of the COVID-19 Crisis. European Journal of Investigation in Health, Psychology and Education. 2022; 12(8):1121–42. https:// doi.org/10.3390/ejihpe12080079 PMID: 36005228
- Zhang Y, Ma ZF. Impact of the COVID-19 pandemic on mental health and quality of life among local residents in Liaoning Province, China: A cross-sectional study. International journal of environmental research public Health Reports. 2020; 17(7):2381. <u>https://doi.org/10.3390/ijerph17072381</u> PMID: 32244498
- Odriozola-Gonzalez P, Planchuelo-Gómez A, Irurtia MJ, de Luis-Garcia R. Psychological effects of the COVID-19 outbreak and lockdown among students and workers of a Spanish university. Psychiatry Research. 2020; 290:113108. https://doi.org/10.1016/j.psychres.2020.113108 PMID: 32450409
- Brooks SK, Webster RK, Smith LE, Woodland L, Wessely S, Greenberg N, et al. The psychological impact of quarantine and how to reduce it: rapid review of the evidence. The Lancet. 2020; 395 (10227):912–20. https://doi.org/10.1016/s0140-6736(20)30460-8 PMID: 32112714
- Lima CKT, Carvalho PMM, Lima I, Nunes J, Saraiva JS, de Souza RI, et al. The emotional impact of Coronavirus 2019-nCoV (new Coronavirus disease). Psychiatry Res. 2020; 287:112915. https://doi. org/10.1016/j.psychres.2020.112915 PMID: 32199182
- Sirait LI, Rosyad YS, Meliyana E, Ulfah DM, Pramana C. Stress and Anxiety in the Maternal During the COVID-19 PandemiC. International Journal of Contemporary Medicine. 2021; 9(2):7–13.
- Wang C, Pan R, Wan X, Tan Y, Xu L, Ho CS, et al. Immediate Psychological Responses and Associated Factors during the Initial Stage of the 2019 Coronavirus Disease (COVID-19) Epidemic among the General Population in China. Int J Environ Res Public Health. 2020; 17(5):1729. <u>https://doi.org/10.3390/ijerph17051729</u> PMID: 32155789
- Aljaberi MA, Lee K-H, Alareqe NA, Qasem MA, Alsalahi A, Abdallah AM, et al. Rasch Modeling and Multilevel Confirmatory Factor Analysis for the Usability of the Impact of Event Scale-Revised (IES-R) during the COVID-19 Pandemic. Healthcare. 2022; 10(10):1858. https://doi.org/10.3390/ healthcare10101858 PMID: 36292305
- Folayan MO, Ibigbami O, Brown B, El Tantawi M, Aly NM, Ezechi OC, et al. Factors Associated With Experiences of Fear, Anxiety, Depression, and Changes in Sleep Pattern During the COVID-19 Pandemic Among Adults in Nigeria: A Cross-Sectional Study. Front Public Health. 2022; 10:779498. https:// doi.org/10.3389/fpubh.2022.779498 PMID: 35309187
- Mahmud S, Mohsin M, Dewan MN, Muyeed A. The Global Prevalence of Depression, Anxiety, Stress, and Insomnia Among General Population During COVID-19 Pandemic: A Systematic Review and Meta-analysis. Trends in Psychology. 2022. https://doi.org/10.1007/s43076-021-00116-9
- Alkhamees AA, Alrashed SA, Alzunaydi AA, Almohimeed AS, Aljohani MS. The psychological impact of COVID-19 pandemic on the general population of Saudi Arabia. Comprehensive psychiatry. 2020; 102:152192. https://doi.org/10.1016/j.comppsych.2020.152192 PMID: 32688022
- Domínguez-Salas S, Gómez-Salgado J, Andrés-Villas M, Díaz-Milanés D, Romero-Martín M, Ruiz-Frutos C, editors. Psycho-Emotional approach to the psychological distress related to the COVID-19 pandemic in Spain: A Cross-Sectional Observational Study. Healthcare; 2020: Multidisciplinary Digital Publishing Institute.
- Arpacioglu S, Gurler M, Cakiroglu S. Secondary Traumatization Outcomes and Associated Factors Among the Health Care Workers Exposed to the COVID-19. Int J Soc Psychiatry. 2021; 67(1):84–9. https://doi.org/10.1177/0020764020940742 PMID: 32635786
- Khatatbeh M, Alhalaiqa F, Khasawneh A, Al-Tammemi AaB, Khatatbeh H, Alhassoun S, et al. The Experiences of Nurses and Physicians Caring for COVID-19 Patients: Findings from an Exploratory Phenomenological Study in a High Case-Load Country. International Journal of Environmental Research and Public Health. 2021; 18(17):9002. https://doi.org/10.3390/ijerph18179002 PMID: 34501587
- 22. Tan BYQ, Chew NWS, Lee GKH, Jing M, Goh Y, Yeo LLL, et al. Psychological Impact of the COVID-19 Pandemic on Health Care Workers in Singapore. Ann Intern Med. 2020; 173(4):317–20. https://doi.org/ 10.7326/M20-1083 PMID: 32251513
- Stojanov J, Malobabic M, Stanojevic G, Stevic M, Milosevic V, Stojanov A. Quality of sleep and healthrelated quality of life among health care professionals treating patients with coronavirus disease-19. Int J Soc Psychiatry. 2021; 67(2):175–81. https://doi.org/10.1177/0020764020942800 PMID: 32674637

- 24. Huang Y, Zhao N. Generalized anxiety disorder, depressive symptoms and sleep quality during COVID-19 outbreak in China: a web-based cross-sectional survey. Psychiatry Res. 2020; 288:112954. https://doi.org/10.1016/j.psychres.2020.112954 PMID: 32325383
- Rias YA, Rosyad YS, Chipojola R, Wiratama BS, Safitri CI, Weng SF, et al. Effects of Spirituality, Knowledge, Attitudes, and Practices toward Anxiety Regarding COVID-19 among the General Population in INDONESIA: A Cross-Sectional Study. J Clin Med 2020; 9(12):3798. <u>https://doi.org/10.3390/jcm9123798</u> PMID: 33255406
- 26. Elhadi M, Alsoufi A, Msherghi A, Alshareea E, Ashini A, Nagib T, et al. Psychological Health, Sleep Quality, Behavior, and Internet Use Among People During the COVID-19 Pandemic: A Cross-Sectional Study. Frontiers in psychiatry. 2021; 12:632496. https://doi.org/10.3389/fpsyt.2021.632496 PMID: 33868049
- Pazmino Erazo EE, Alvear Velasquez MJ, Saltos Chavez IG, Pazmino Pullas DE. Factors Associated With Psychiatric Adverse Effects in Healthcare Personnel During the COVID-19 Pandemic in Ecuador. Rev Colomb Psiquiatr. 2021:S0034-7450(21)00031-7. <u>https://doi.org/10.1016/j.rcp.2020.12.007</u> PMID: 34629559
- Janati Idrissi A, Lamkaddem A, Benouajjit A, Ben El Bouaazzaoui M, El Houari F, Alami M, et al. Sleep quality and mental health in the context of COVID-19 pandemic and lockdown in Morocco. Sleep Med. 2020; 74:248–53. https://doi.org/10.1016/j.sleep.2020.07.045 PMID: 32862008
- Zhang C, Yang L, Liu S, Ma S, Wang Y, Cai Z, et al. Survey of Insomnia and Related Social Psychological Factors Among Medical Staff Involved in the 2019 Novel Coronavirus Disease Outbreak. Frontiers in psychiatry. 2020; 11:306. https://doi.org/10.3389/fpsyt.2020.00306 PMID: 32346373
- Civantos AM, Byrnes Y, Chang C, Prasad A, Chorath K, Poonia SK, et al. Mental health among otolaryngology resident and attending physicians during the COVID-19 pandemic: National study. Head & Neck. 2020. https://doi.org/10.1002/hed.26292 PMID: 32496637
- Colizzi M, Sironi E, Antonini F, Ciceri ML, Bovo C, Zoccante L. Psychosocial and Behavioral Impact of COVID-19 in Autism Spectrum Disorder: An Online Parent Survey. Brain Sci. 2020; 10(6):341. <u>https:// doi.org/10.3390/brainsci10060341</u> PMID: 32503172
- Yao H, Chen JH, Xu YF. Patients with mental health disorders in the COVID-19 epidemic. Lancet Psychiatry. 2020; 7(4):e21. https://doi.org/10.1016/S2215-0366(20)30090-0 PMID: 32199510
- 33. Hao F, Tan W, Jiang L, Zhang L, Zhao X, Zou Y, et al. Do psychiatric patients experience more psychiatric symptoms during COVID-19 pandemic and lockdown? A case-control study with service and research implications for immunopsychiatry. Brain, behavior, and immunity. 2020.
- Wang C, Pan R, Wan X, Tan Y, Xu L, McIntyre RS, et al. A longitudinal study on the mental health of general population during the COVID-19 epidemic in China. Brain Behav Immun. 2020; 87:40–8. https://doi.org/10.1016/j.bbi.2020.04.028 PMID: 32298802
- Ho CS, Chee CY, Ho RC. Mental Health Strategies to Combat the Psychological Impact of Coronavirus Disease 2019 (COVID-19) Beyond Paranoia and Panic. Ann Acad Med Singap. 2020; 49(3):155–60. PMID: 32200399
- Li Z, Ge J, Yang M, Feng J, Qiao M, Jiang R, et al. Vicarious traumatization in the general public, members, and non-members of medical teams aiding in COVID-19 control. Brain Behav Immun. 2020; 88:916–9. https://doi.org/10.1016/j.bbi.2020.03.007 PMID: 32169498
- Qiu J, Shen B, Zhao M, Wang Z, Xie B, Xu Y. A nationwide survey of psychological distress among Chinese people in the COVID-19 epidemic: implications and policy recommendations. Gen Psychiatr. 2020; 33(2):e100213. https://doi.org/10.1136/gpsych-2020-100213 PMID: 32215365
- Qiu JY, Zhou DS, Liu J, Yuan TF. Mental wellness system for COVID-19. Brain Behav Immun. 2020; 87:51–2. https://doi.org/10.1016/j.bbi.2020.04.032 PMID: 32298801
- Pierce M, Hope H, Ford T, Hatch S, Hotopf M, John A, et al. Mental health before and during the COVID-19 pandemic: a longitudinal probability sample survey of the UK population. The Lancet Psychiatry. 2020; 7(10):883–92. https://doi.org/10.1016/S2215-0366(20)30308-4 PMID: 32707037
- Hawton K, Arensman E, Gunnell D, O'Connor R, Appleby L, Khan M, et al. Suicide risk and prevention during the COVID-19 pandemic. Lancet Psychiatry. 2020. https://doi.org/10.1016/S2215-0366(20) 30171-1 PMID: 32330430
- Sher L. The impact of the COVID-19 pandemic on suicide rates. QJM: monthly journal of the Association of Physicians. 2020; 113(10):707–12. https://doi.org/10.1093/qjmed/hcaa202 PMID: 32539153
- 42. AI-Tammemi AaB, Barakat M, AI Tamimi Da, Alhallaq SA, AI Hasan DM, Khasawneh GM, et al. Beliefs Toward Smoking and COVID-19, and the Pandemic Impact on Smoking Behavior and Quit Intention: Findings from a Community-Based Cross-Sectional Study in Jordan. Tobacco use insights. 2021; 14:1179173X211053022. https://doi.org/10.1177/1179173X211053022 PMID: 34866951

- 43. Tan W, Hao F, McIntyre RS, Jiang L, Jiang X, Zhang L, et al. Is returning to work during the COVID-19 pandemic stressful? A study on immediate mental health status and psychoneuroimmunity prevention measures of Chinese workforce. Brain, behavior, and immunity. 2020; 87:84–92. https://doi.org/10. 1016/j.bbi.2020.04.055 PMID: 32335200
- Zhang MW, Ho CS, Fang P, Lu Y, Ho RC. Methodology of developing a smartphone application for crisis research and its clinical application. Technol Health Care. 2014; 22(4):547–59. <u>https://doi.org/10.3233/THC-140819 PMID: 24898865</u>
- Creamer M, Bell R, Failla S. Psychometric properties of the impact of event scale—revised. Behaviour research and therapy. 2003; 41(12):1489–96. <u>https://doi.org/10.1016/j.brat.2003.07.010</u> PMID: 14705607
- 46. Kroenke K, Spitzer RL, Williams JB. The PHQ-9: validity of a brief depression severity measure. Journal of general internal medicine. 2001; 16(9):606–13. <u>https://doi.org/10.1046/j.1525-1497.2001</u>. 016009606.x PMID: 11556941
- Yu X, Tam WW, Wong PT, Lam TH, Stewart SM. The Patient Health Questionnaire-9 for measuring depressive symptoms among the general population in Hong Kong. Comprehensive psychiatry. 2012; 53(1):95–102. https://doi.org/10.1016/j.comppsych.2010.11.002 PMID: 21193179
- Chin WY, Chan KT, Lam CL, Wong SY, Fong DY, Lo YY, et al. Detection and management of depression in adult primary care patients in Hong Kong: a cross-sectional survey conducted by a primary care practice-based research network. BMC family practice. 2014; 15:30. <u>https://doi.org/10.1186/1471-2296-15-30 PMID: 24521526</u>
- 49. Manea L, Gilbody S, McMillan D. Optimal cut-off score for diagnosing depression with the Patient Health Questionnaire (PHQ-9): a meta-analysis. CMAJ: Canadian Medical Association journal = journal de l'Association medicale canadienne. 2012; 184(3):E191–6. <u>https://doi.org/10.1503/cmaj.110829</u> PMID: 22184363
- Choi EPH, Hui BPH, Wan EYF. Depression and Anxiety in Hong Kong during COVID-19. Int J Environ Res Public Health. 2020;17(10). https://doi.org/10.3390/ijerph17103740 PMID: 32466251
- Lapčević M, Vuković M, Gvozdenović BS, Mioljević V, Marjanović S. Socioeconomic and therapy factor influence on self-reported fatigue, anxiety and depression in rheumatoid arthritis patients. Revista brasileira de reumatologia. 2017; 57(6):545–56. https://doi.org/10.1016/j.rbre.2017.02.004 PMID: 29173692
- Spitzer RL, Kroenke K, Williams JB, Lowe B. A brief measure for assessing generalized anxiety disorder: the GAD-7. Arch Intern Med. 2006; 166(10):1092–7. https://doi.org/10.1001/archinte.166.10.1092 PMID: 16717171
- Bastien C. Validation of the Insomnia Severity Index as an outcome measure for insomnia research. Sleep Medicine. 2001; 2(4):297–307. https://doi.org/10.1016/s1389-9457(00)00065-4 PMID: 11438246
- Morin CM, Belleville G, Bélanger L, Ivers H. The Insomnia Severity Index: psychometric indicators to detect insomnia cases and evaluate treatment response. Sleep. 2011; 34(5):601–8. <u>https://doi.org/10. 1093/sleep/34.5.601</u> PMID: 21532953
- Zhang WR, Wang K, Yin L, Zhao WF, Xue Q, Peng M, et al. Mental Health and Psychosocial Problems of Medical Health Workers during the COVID-19 Epidemic in China. Psychother Psychosom. 2020; 89 (4):242–50. https://doi.org/10.1159/000507639 PMID: 32272480
- 56. Aljaberi MA, Juni MH, Al-Maqtari RA, Lye MS, Saeed MA, Al-Dubai SAR, et al. Relationships among perceived quality of healthcare services, satisfaction and behavioural intentions of international students in Kuala Lumpur, Malaysia: a cross-sectional study. BMJ Open. 2018; 8(9):e021180. https://doi.org/10.1136/bmjopen-2017-021180 PMID: 30209153
- 57. Hu L-t, Bentler PM. Fit indices in covariance structure modeling: Sensitivity to underparameterized model misspecification. Psychological methods. 1998; 3(4):424.
- Noman S, Shahar HK, Rahman HA, Ismail S, Aljaberi MA, Abdulrahman MN. Factor structure and internal reliability of breast cancer screening Champion's Health Belief Model Scale in Yemeni women in Malaysia: a cross-sectional study. BMC Women's Health. 2021; 21(1):437. https://doi.org/10.1186/ s12905-021-01543-7 PMID: 34965865
- 59. Uzir MUH, Al Halbusi H, Thurasamy R, Thiam Hock RL, Aljaberi MA, Hasan N, et al. The effects of service quality, perceived value and trust in home delivery service personnel on customer satisfaction: Evidence from a developing country. Journal of Retailing and Consumer Services. 2021; 63:102721. https://doi.org/10.1016/j.jretconser.2021.102721.
- Byrne BM. Structural Equation Modeling With AMOS. Third Edition (3rd ed.) ed. New York: routledge; 2016.
- 61. Tabachnick B, Fidell L. Using Multivariate Statistics. 6 ed. Pearson New International Edition 2007.
- 62. Kline RB. Principles and practice of structural equation modeling: Guilford publications; 2015.

- **63.** Joreskog KG, Goldberger AS. Estimation of a model with multiple indicators and multiple causes of a single latent variable. journal of the American Statistical Association. 1975; 70(351a):631–9.
- **64.** Hancock GR. Effect size, power, and sample size determination for structured means modeling and MIMIC approaches to between-groups hypothesis testing of means on a single latent construct. Psychometrika. 2001; 66(3):373–88.
- Muthen BO. Latent variable modeling in heterogeneous populations. Psychometrika. 1989; 54(4):557– 85.
- Park SE, Ahn S, Zopluoglu C. Differential Item Functioning Effect Size From the Multigroup Confirmatory Factor Analysis for a Meta-Analysis: A Simulation Study. Educational and psychological measurement. 2021; 81(1):182–99. https://doi.org/10.1177/0013164420925885 PMID: 33456067
- Wang W-C, Shih C-L. MIMIC Methods for Assessing Differential Item Functioning in Polytomous Items. Applied Psychological Measurement. 2010; 34(3):166–80. https://doi.org/10.1177/0146621609355279
- Woods CM, Oltmanns TF, Turkheimer E. Illustration of MIMIC-Model DIF Testing with the Schedule for Nonadaptive and Adaptive Personality. Journal of psychopathology and behavioral assessment. 2009; 31(4):320–30. https://doi.org/10.1007/s10862-008-9118-9 PMID: 20442793