# Finding the Nearest Negative Imaginary System with Application to Near-Optimal Controller Design

Mohamed A. Mabrok, IEEE Member

Abstract— In this paper, we consider the problem of robust stabilization of linear time-invariant systems with respect to unmodeled dynamics and structure uncertainties. To that end, we first present a methodology to find the nearest negative imaginary system for a given non-negative imaginary system. Then, we employ this result to construct a near optimal linear quadratic Gaussian controller achieving desired performance measures. The problem is formulated using port-Hamiltonian method and the required conditions are defined in terms of linear matrix inequalities. The technique is presented using fast gradient method to solve the problem systematically. The designed controller satisfies a negative imaginary property and guarantees a robust feedback loop. The effectiveness of the approach is demonstrated by simulation on a numerical example.

**Keywords.** Negative imaginary systems, port-Hamiltonian system, fast gradient method.

### I. INTRODUCTION

Robustness is a crucial aspect in feedback control systems to cope with model uncertainties such as disturbances, unmodeled dynamics and plant parameter variations. As well established in the literature, these issues can severely affect the performance and jeopardize the stability of the closed-loop system. For instance, the existence of highly resonant modes in flexible systems such as aerospace systems [18], robot manipulators [23], atomic force microscopes [1], [13], and other nanopositioning systems [3]) can affect robustness and stability characteristics [16], [15].

We consider a class of multi-input multi-output (MIMO), linear time-invariant (LTI) systems that satisfy the NI property, and we aim to design robust and optimal output feedback controllers against unmodeled dynamics and parameters uncertainties. The proposed methodology consists of two steps. First, we synthesize an optimal linear quadratic Gaussian (LQG) controller for the given NI model. Then, we use a developed algorithm to find the nearest NI model for the synthesized LQG controller.

The idea of finding the nearest NI model was inspired by a similar technique of finding the nearest positive real system (passive system) presented in [6], [4], [17],

Mohamed A. Mabrok with the Mathematics Program, Department of Mathematics, Statistics and Physics, College of Arts and Sciences, Qatar University, P.O. box 2713, Doha, Qatar m.a.mabrok@gmail.com

[22], [21]. In [17], some assumptions are imposed on the dimensions of the control input and the output measurement to prevent singularities. Also, [17] restricts the perturbation on the output matrix only. The methods in [22] and [21] allow perturbations on both the matrices of the control input and the output measurement while in [2], perturbations are allowed for all system matrices. Similar results for NI system were developed in [11] where an algorithm was developed for enforcing negative imaginary property in case of any violation during system identifications. This assumes that the underlying dynamics ought to belong to negative imaginary system class. The method is based on the spectral properties of Hamiltonian matrices. In this paper, we use the result developed in [6] to develop similar results of finding the nearest negative imaginary system. One of the main advantages of this method over the other perturbation methods is that no assumptions are imposed on the given system. Also, in the positive real case, it allows for perturbations of all system matrices. The NI control synthesis problem has been addressed from different aspects in several papers, such as [10], [12], [8].

The contribution of this paper is twofold:

- 1) We propose a methodology for finding the nearest NI system for a non-NI system based on Port-Hamiltonian formulation.
- The nearest NI result is employed to find a near optimal linear quadratic Gaussian controller (LQG) for a given negative imaginary plant.

Sufficient conditions are provided in terms of the feasibility of an LMI condition to ensure the closed-loop stability. Moreover, we present an algorithm based on fast gradient method to solve the problem systematically. The effectiveness of the approach is demonstrated by simulation on a numerical example.

### **II. PRELIMINARIES**

The notation is standard throughout. The sets of all real and complex numbers are denoted by  $\mathbb{R}$  and  $\mathbb{C}$ , respectively. We denote the minimum and maximum eigenvalues of the real matrix A as  $\lambda_{\min}(A)$  and  $\lambda_{\max}(A)$ , respectively. The transpose of the matrix A is denoted by  $A^T$  while  $A^*$  refers to the complex conjugate transpose of a complex matrix A. We write  $(x, y) \in \mathbb{R}^{n_x+n_y}$  to represent the vector  $[x^T, y^T]^T$  for  $x \in \mathbb{R}^{n_x}$  and  $y \in \mathbb{R}^{n_y}$ . We denote the real part of a complex variable s as Re[s]. The Frobenius Norm of matrix A is written as  $||A||_{F}^2$ .

For the sake of convenience, we present the definitions and fundamental results of NI systems and we refer the reader to [9] for more details. Consider the following LTI system

$$\dot{x}(t) = Ax(t) + Bu(t),$$
  

$$y(t) = Cx(t) + Du(t),$$
(1)

where  $x \in \mathbb{R}^n$  is the plant state,  $u \in \mathbb{R}^m$  is the control input,  $y \in \mathbb{R}^p$  is the measured output and A, B, C, Dare constant matrices with appropriate dimensions. The transfer function matrix  $G(s) = C(sI - A)^{-1}B + D$  of system (1) is said to be strictly proper if  $G(\infty) = D = 0$ . The notation (A, B, C, D) will be used to denote the state space realization (1).

The following definitions establish required conditions for NI and SNI properties of LTI system (1).

Definition 1: [9] A square transfer function matrix G(s) is NI if the following conditions are satisfied:

- 1) G(s) has no pole in Re[s] > 0.
- 2) For all  $\omega > 0$  such that  $s = j\omega$  is not a pole of G(s),

$$j\left(G(j\omega) - G(j\omega)^*\right) \ge 0.$$
<sup>(2)</sup>

- If s = jω<sub>0</sub> with ω<sub>0</sub> > 0 is a pole of G(s), then it is a simple pole and the residue matrix K = lim <sub>s→jω<sub>0</sub></sub>(s jω<sub>0</sub>)jG(s) is Hermitian and positive semidefinite.
- 4) If s = 0 is a pole of G(s), then  $\lim_{s \to 0} s^k G(s) = 0$  for all  $k \ge 3$  and  $\lim_{s \to 0} s^2 G(s)$  is Hermitian and positive semidefinite.

Definition 2: [24] A square transfer function matrix G(s) is SNI if the following conditions are satisfied:

1) G(s) has no pole in  $Re[s] \ge 0$ .

2) For all  $\omega > 0$ ,  $j (G(j\omega) - G(j\omega)^*) > 0$ .

The following results provide state-space characterization of NI systems in terms of linear matrix inequalities (LMIs) [7], [24].

Lemma 1: (See [24]) Let (A, B, C, D) be a minimal state space realization of a transfer function matrix G(s). Then G(s) is NI if and only if  $det(A) \neq 0$ ,  $D = D^T$  and there exists a real matrix Y > 0 such that

$$AY + YA^* \le 0 \text{ and } B = -AYC^*. \tag{3}$$

Lemma 2: Let(A, B, C, D) be a minimal realization of the transfer function matrix G(s) for the system in (1). Then, G(s) is NI if and only if  $D = D^T$  and there exists a matrix  $P = P^T \ge 0$  such that the following LMI is satisfied:

$$\begin{bmatrix} PA + A^T P & PB - A^T C^T \\ B^T P - CA & -(CB + B^T C^T) \end{bmatrix} \le 0.$$
(4)

Furthermore, if G(s) is SNI, then  $det(A) \neq 0$  and there exists a matrix P > 0 such that (4) holds.

The following theorem from [15], [7] states this results. Theorem 1: Consider an NI transfer function matrix G(s) with no poles at the origin and an SNI transfer function matrix  $\bar{G}(s)$ , and suppose that  $G(\infty)\bar{G}(\infty) = 0$ and  $\bar{G}(\infty) \ge 0$ . Then, the positive-feedback interconnection of G(s) and  $\bar{G}(s)$  is internally stable if and only if  $\lambda_{max}(G(0)\bar{G}(0)) < 1$ .

Theorem 1 characterizes the conditions of the stability of the feedback interconnection of two NI and SNI systems through the phase stabilization. In the case of phase stabilization, it is allowed to have arbitrarily large gains, however, the phase must to be such that the Nyquist critical point is not encircled by the Nyquist plot. In other words, in the case of NI interconnected systems, the NI system has a phase lag in  $[-\pi, 0]$  where the SNI system has a phase lag in  $(-\pi, 0)$ . Thus, the two systems in cascade have a phase lag in the interval  $(-2\pi, 0)$ . That is, the Nyquist plot excludes the positive-real axis.

To establish the results in this paper, we use the following lemma to formulate the NI system in terms of Port-Hamiltonian formulation, see [19], [20].

*Lemma 3:* The system given in (1) has negative imaginary transfer function if and only if it can be written as

$$\dot{x}(t) = (J - R)Q(x(t) - C^T u(t)), u(t) = Cx(t) + Du(t),$$
(5)

for some matrices Q, J, R, where,

$$Q = Q^T > 0, \quad J = -J^T, \quad R = R^T \ge 0.$$
 (6)  
III. Problem Formulation

The problem of robust stabilization of linear timeinvariant systems with respect to unmodeled dynamics and structure uncertainties can be formulated as follows:

Given a strictly negative imaginary plant with the statespace model given in (1). Suppose that our objective is to design an output feedback controller that satisfies the negative imaginary property, where the following quadratic cost function;

$$J = \mathbb{E}\left[\mathbf{x}_{N}^{\mathrm{T}}F\mathbf{x}_{N} + \sum_{i=0}^{N-1} \left(\mathbf{x}_{i}^{\mathrm{T}}Q_{i}\mathbf{x}_{i} + \mathbf{u}_{i}^{\mathrm{T}}R_{i}\mathbf{u}_{i}\right)\right], \quad (7)$$
  
for,  $F \ge 0, Q_{i} \ge 0, R_{i} > 0,$ 

is minimized. In other words, the objective is to design an LQG controller, which satisfy the negative imaginary property in the same time.

However, the regular LQG algorithm does not guarantee the negative imaginary property to be satisfied and therefore, the above problem can be reformulated as follows: Given a strictly negative imaginary plant G(s) and a synthesized LQG controller K(s) that satisfy the quadratic cost function given in (7); find the nearest negative imaginary transfer function K(s) to the designed LQG controller that satisfies the negative imaginary property. This can be formally stated as follows:

Problem 1: Given an LTI MIMO strictly negative imaginary plant and a designed regular LQG controller with the following state-space representation  $\begin{bmatrix} A & B \\ \hline C & D \end{bmatrix}$ , which satisfy the quadratic cost function (7); find the nearest (the closest) transfer function with the state-space representation  $\begin{bmatrix} \tilde{A} & \tilde{B} \\ \hline C & D \end{bmatrix}$ , that satisfy the NI property such that,

$$\inf_{(\tilde{A},\tilde{B},\tilde{C},\tilde{D})}\mathcal{F}(\tilde{A},\tilde{B},\tilde{C},\tilde{D}),$$

where

$$\mathcal{F}(\tilde{A}, \tilde{B}, \tilde{C}, \tilde{D}) = \|A - \tilde{A}\|_{F}^{2} + \|B - \tilde{B}\|_{F}^{2} + \|C - \tilde{C}\|_{F}^{2} + \|D - \tilde{D}\|_{F}^{2}.$$
(8)

The above formulation have reduced the main problem to the problem of finding the nearest negative imaginary system for a given system, which in our case a designed LGQ controller.

### IV. MAIN RESULTS

As indicated in the problem formulation section, the objective obtaining an LQG output feedback controller that satisfies the negative imaginary property is reduced to finding the nearest negative imaginary system for a given system, which in our case a designed LGQ controller. This section starts with presenting a systematic methodology for finding the nearest negative imaginary system for a given generic system. The problem of finding the nearest negative imaginary system of finding the nearest negative real system (passive system) presented in [6], where the port-Hamiltonian formulation is used.

First, we introduce the following definition, which is based on Lemma 3 and compares the system described in (5) with the LTI system given in (1).

Definition 3: A system (A, B, C, D) is said to admit a port-Hamiltonian form if there exists a system as defined in (5) such that

$$A = (J - R)Q$$
, and  $B = -(J - R)C^T$ 

Based on the above definition, the problem given in (1) can be reduced to the following problem:

Problem 2: Suppose an LTI system with the following state space representation  $\begin{bmatrix} A & B \\ \hline C & D \end{bmatrix}$ , find the nearest (the

closest) system 
$$\begin{bmatrix} \tilde{A} & \tilde{B} \\ \tilde{C} & \tilde{D} \end{bmatrix}$$
, such that,  
$$\inf_{(\tilde{A}, \tilde{B}, \tilde{C}, \tilde{D})} \mathcal{F}(\tilde{A}, \tilde{B}, \tilde{C}, \tilde{D})$$

where,

$$\mathcal{F}(\tilde{A}, \tilde{B}) = \|A - (J - R)Q\|_F^2 + \|B - (R - J)C^T\|_F^2,$$
(9)

where, A = (J - R)Q,  $B = -(J - R)C^{T}$ .

Next, we present an algorithm for finding the nearest negative imaginary system, which will be used later to design an LQG controller that satisfies the negative imaginary property.

# A. Algorithm for finding the nearest negative imaginary system problem

This section proposes an algorithm to solve the problem dissuaded in the above section.

The problem (2) can be written as follows

$$\inf_{J,R,Q} \|A - (J - R)Q\|_F^2 + \|B - (R - J)Q\|_F^2,$$
  
such that

$$J^T = -J, Q = Q^T > 0$$
, and  $R^T = R \ge 0$ . (10)

The projected gradient method (FGM) presented in [5] and [6] is used to solve the problem in (10).

As indicated in [6], the projected gradient method is much faster and hence better to use compared to the standard projected gradient method [14].

The steps can be summarized as follows:

• Compute the gradient as follows:

$$\begin{split} \|A - (J - R)Q\|_{F}^{2} \Rightarrow \nabla_{J_{1}} &= -2Q\|A - (J - R)Q\|, \\ \|A - (J - R)Q\|_{F}^{2} \Rightarrow \nabla_{R_{1}} &= 2Q\|A - (J - R)Q\|, \\ \|A - (J - R)Q\|_{F}^{2} \Rightarrow \nabla_{Q} &= -2(J - R)\|A - (J - R)Q\|, \\ \|A - (R - J)C^{T}\|_{F}^{2} \Rightarrow \nabla_{J_{2}} &= 2C^{T}\|A - (R - J)C^{T}\|, \\ \|A - (R - J)C^{T}\|_{F}^{2} \Rightarrow \nabla_{R_{2}} &= -2C^{T}\|A - (R - J)C^{T}\|, \\ \end{split}$$

or simply, for a given term in the objective function, 
$$f(X) = ||AX - B||_F$$
 the gradient is  $\nabla_Y f(Y) = 2A^T (AY - B)$ .  
Project onto the feasible set of matrices  $Q, R$  that satisfy both conditions,  $Q = Q^T > 0$ , and  $R^T = R > 0$ .

The FGM Algorithm, which presented in [6], is used to compute the matrices Q, R.

Similar to the implementation in [6], positive weights  $w_i$  were added to the objective function terms in order to give opportunity for a different importance of each term if needed. Therefore, the objective function can be written as follows:

$$\mathcal{F}(\tilde{A}, \tilde{B}) = w_1 \| A - (J - R)Q \|_F^2 + w_2 \| B - (R - J)C^T \|_F^2$$

Parameter settings in our implementation are similar to the parameter settings that was used in [6]. For instance, the step length is calculated as  $\gamma = 1/L$  where L =  $\|Q\|_2^2$ . Furthermore, in the initialization step, two different initializations were used.

• The first initialization,

$$Q = I_n, \ J = (A - A^T)/2, R = P_{>0}((-A - A^T)/2),$$

where the notation  $\mathcal{P}_{>0}(X)$  stands for the projection of a matrix X on the cone of positive semi-definite matrices.

• The second initialization is an LMI-based: Since the given system is not an NI system, the LMI given in (4) has no solution. However, a solution P to the nearby LMIs should be a good initialization for the matrix Q. We propose the following to relax LMIs (4):

$$\min_{\delta,P} \quad \delta^2$$
such that
$$\begin{bmatrix} -PA - A^TP & -PB + A^TC^T \\ -B^TP + CA & (CB + B^TC^T) \end{bmatrix} + \delta I_{n+m} \ge 0,$$
(11)

## B. Optimal control design

In this section, the nearest NI problem, which was presented in the previous subsection, will be used in order to design a near-optimal controller for a given NI plant.

Suppose that we want to design a controller for a given NI plant, G(s), with the state space representation given in (1). Suppose also that we decided to use any standard control synthesis methodology such as LQG or  $H_{\infty}$  to design a controller that satisfy a particular performance measure. It is unlikely that the designed controller will satisfy the NI property and therefore, a robustness property will not be guaranteed. Hence, we can use the nearest NI problem, which was presented in the previous subsection, to find the nearest NI controller to the designed one. The following steps summarize the NI-control design, assuming that an LGQ is used in the design.

- Given an LTI NI plant in the form (1), with the transfer function matrix  $G(s) = C(sI A)^{-1}B + D$ .
- Design a linear quadratic Gaussian (LQG) controller  $K(s) = C_c(sI A_c)^{-1}B_c + D_c$ , which minimizes the following cost function:

$$J(u) = \int_0^\infty \left\{ x^T Q_c x + 2x^T N_c u + u^T R_c u \right\} dt.$$
(12)

• Use the methodology presented in this paper to find the nearest NI controller  $\bar{G}(s) = \bar{C}(sI - \bar{A})^{-1}\bar{B} + \bar{D}$ , to the designed LQG controller K(s).

The new modified controller  $\overline{G}(s)$  is a near-optimal controller that satisfy the NI property.

*Remark 1:* The DC gain condition  $\lambda_{max}(G(0)\overline{G}(0)) < 1$ , can be included in the optimization process of finding the nearest NI controller. The DC gain of the NI controller can be calculated as follows:

$$\bar{G}(0) = -\bar{C}(\bar{A})^{-1}\bar{B} + \bar{D}, = \bar{C}((J-R)Q)^{-1}(J-R)\bar{C}^{T} + \bar{D}, = \bar{C}Q^{-1}\bar{C}^{T} + \bar{D}.$$

In the iterations of finding the matrix Q, particularly, in the projection iteration, the matrix Q is scaled to satisfy the DC gain condition. The scaling factor that preserve the DC gain condition is:

$$Q_{new} = \alpha Q_{old}$$

where in the single-input single-output case,

$$\alpha = (CQ_{old}^{-1}C^T + D)G(0) + \epsilon,$$

with a small  $\epsilon > 0$ .

### V. EXAMPLE

In this section, we present an example to illustrate the design approach presented in this paper.

It is well known that mechanical structures with colocated force actuators and position sensors yield negative imaginary systems [15]. Naturally, these systems are infinite dimension systems, whereas their models are not. This make the control design for such systems challenging. Particularly, in the case where the synthesis methodology do not take into account the robustness issue. Therefore, our method shows a big advantage over optimal control methodologies.

To illustrate this fact, consider the following lightly damped flexible structure LTI second-order system with a colocated force actuation and position measurement with the following structure:

$$G(s) = \sum_{n=1}^{N} \frac{1}{s^2 + 2\zeta_n \omega_n s + \omega_n^2},$$
 (13)

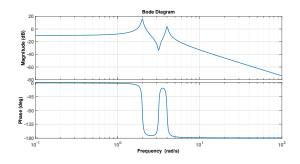


Fig. 1. Bode plot of NI system given in (13), where N=2

where  $\omega_n$  is the natural frequency and  $\zeta_n$  the damping factor. Suppose that we want to design an LQG controller for the system given in (13). Since this model represents an infinite dimension system, a finite model is chosen to design the controller. We chose N = 2 with  $\omega_1 = 2, \omega_2 =$ 4 and  $\zeta_1 = \zeta_2 = 0.02$  for the model parameters. This implies that the model gives the transfer function given in Fig. 1.

With an appropriate LQG parameters, the controller is given as follows:

$$LQG(s) = \frac{-1.593s^3 + 9.84s^2 - 12.58s + 93.76}{s^4 + 3.847s^3 + 26.66s^2 + 46.86s + 125.1}.$$
(14)

The bode plot of the designed LGQ controller as given in 2 shows that it is not an NI controller, since the phase is not in the  $(0, -\pi)$ .

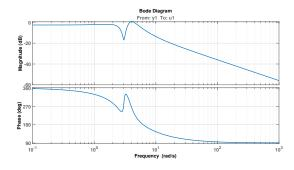


Fig. 2. Bode plot of designed LQG controller given in (14).

Now, applying our method of finding the nearest NI controller to the LQG controller given in (14), we get the following transfer function,

$$NILQG(s) = \frac{13.75s^2 + 6.77s + 132.5}{s^4 + 3.847s^3 + 26.66s^2 + 46.86s + 125.1}$$
(15)

The bode plot in Fig. 3 of the controller given in (15) shows that it satisfy the NI property.

Applying FGM with the standard initialization,

This gives a nearby standard NI system with error

$$\begin{split} \left\| A - \hat{A} \right\|_{F}^{2} + \left\| B - \hat{B} \right\|_{F}^{2} + \left\| C - \hat{C} \right\|_{F}^{2} \\ + \left\| D - \hat{D} \right\|_{F}^{2} = 0.6430. \end{split}$$

In terms of relative error for each matrix, we have

$$\frac{\|A - \hat{A}\|_F}{\|A\|_F} = 5.5917e^{-18}\%, \quad \frac{\|B - \hat{B}\|_F}{\|B\|_F} = 0.0631\%,$$
$$\frac{\|C - \hat{C}\|_F}{\|C\|_F} = 0\%, \quad \frac{\|D - \hat{D}\|_F}{\|D\|_F} = 0\%.$$

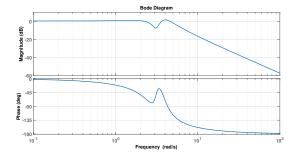


Fig. 3. Bode plot of designed LQG controller given in (14).

The step response of the closed feedback interconnection of the plant given in (13) and both the designed LQG (14) controller and the nearest NI controller (15) are given in Fig. 4. It is clear that the response is very similar.

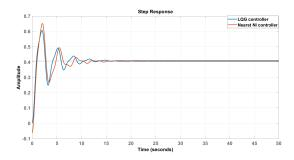


Fig. 4. Bode plot of NI system given in (13), where N=2.

The more interesting part of this example is when we add more non-modeled modes to the plant, i.e., N = 5 as shown in Fig. 5. This means that we include un-modulated dynamics in the plant, which was regarded as uncertainty.

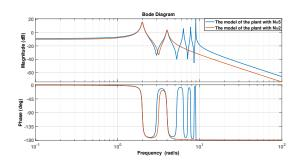


Fig. 5. Bode plot of the plant model given in (13), with different numbers modes

As shown in Fig. 6, the designed LGQ (14) will become unstable if we considered the five-mode plant. However, the nearest NI controller still stabilize the system with an acceptable performance. This is due to the negative imaginary property of both, the controller and the plant.

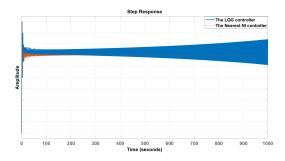


Fig. 6. The step response of the designed LGQ (14) and the nearest NI controller plant model given in (13), with N=5.

### VI. CONCLUSION AND FURTHER RESEARCH

In this paper, we have investigated the robust stabilization of negative imaginary systems by finding the nearoptimal negative imaginary controller. The approach is based on port-Hamiltonian formulation and can be systematically applied by solving LMI conditions. The effectiveness of the technique has been verified by simulation. It has been shown in simulation that the nearest negative imaginary controller produces very similar response to the nominal LQG controller while ensuring robustness w.r.t. unmodeled dynamics.

Future research directions include more control design approaches such as  $H_{\infty}$  control. Also, a deeper analysis of the convergence of the optimization algorithm is needed in order to make the results more attractive. Furthermore, the results in this paper can be extended to the class of positive real systems as well.

#### References

- B. BHIKKAJI AND S. MOHEIMANI, Fast scanning using piezoelectric tube nanopositioners: A negative imaginary approach, in Proc. IEEE/ASME Int. Conf. Advanced Intelligent Mechatronics AIM, Singapore, July 2009, pp. 274–279.
- [2] T. BRULL AND C. SCHRÖDER, Dissipativity enforcement via perturbation of para-Hermitian pencils, IEEE Transactions on Circuits and Systems I: Regular Papers, 60 (2013), pp. 164–177.
- [3] I. M. DIAZ, E. PEREIRA, AND P. REYNOLDS, Integral resonant control scheme for cancelling human-induced vibrations in lightweight pedestrian structures, Structural Control and Health Monitoring, 19 (2012), pp. 55–69.
- [4] A. FAZZI, N. GUGLIELMI, AND C. LUBICH, Finding the nearest passive or nonpassive system via hamiltonian eigenvalue optimization, SIAM Journal on Matrix Analysis and Applications, 42 (2021), pp. 1553–1580.
- [5] N. GILLIS AND P. SHARMA, On computing the distance to stability for matrices using linear dissipative Hamiltonian systems, Automatica, 85 (2017), pp. 113–121.
- [6] N. GILLIS AND P. SHARMA, Finding the nearest positive-real system, SIAM Journal on Numerical Analysis, 56 (2018), pp. 1022– 1047.

- [7] A. LANZON AND I. R. PETERSEN, Stability robustness of a feedback interconnection of systems with negative imaginary frequency response, IEEE Transactions on Automatic Control, 53 (2008), pp. 1042–1046.
- [8] M. MABROK, Controller synthesis for negative imaginary systems using nonlinear optimisation and h 2 performance measure, International Journal of Control, 94 (2021), pp. 579–587.
- [9] M. MABROK, A. KALLAPUR, I. PETERSEN, AND A. LANZON, Generalizing negative imaginary systems theory to include free body dynamics: Control of highly resonant structures with free body motion, Automatic Control, IEEE Transactions on, 59 (2014), pp. 2692–2707.
- [10] M. A. MABROK, A. G. KALLAPUR, I. R. PETERSEN, AND A. LANZON, Stabilization of conditional uncertain negativeimaginary systems using riccati equation approach, in Proceedings of the 20th International Symposium on Mathematical Theory of Networks and Systems (MTNS), 2012, pp. 9–13.
- [11] M. A. MABROK, A. LANZON, A. G. KALLAPUR, AND I. R. PETERSEN, *Enforcing negative imaginary dynamics on mathematical system models*, International Journal of Control, 86 (2013), pp. 1292–1303.
- [12] M. A. MABROK AND I. R. PETERSEN, Controller synthesis for negative imaginary systems: a data driven approach, IET Control Theory & Applications, 10 (2016), pp. 1480–1486.
- [13] I. A. MAHMOOD, S. O. R. MOHEIMANI, AND B. BHIKKAJI, A new scanning method for fast atomic force microscopy, IEEE Transactions on Nanotechnology, 10 (2011), pp. 203–216.
- [14] Y. NESTEROV, A method of solving a convex programming problem with convergence rate o(1/k2), Soviet Mathematics Doklady, 27 (1983), pp. 372–376.
- [15] I. R. PETERSEN AND A. LANZON, Feedback control of negative imaginary systems, IEEE Control System Magazine, 30 (2010), pp. 54–72.
- [16] A. PREUMONT, Vibration Control of Active Structures: An Introduction, Springer, 2011.
- [17] C. SCHRÖDER AND T. STYKEL, Passivation of LTI systems, tech. rep., Preprint, 368, 2007.
- [18] V. P. TRAN, M. GARRATT, AND I. R. PETERSEN, Formation control of multi-uavs using negative-imaginary systems theory, in 2017 11th Asian Control Conference (ASCC), IEEE, 2017, pp. 2031–2036.
- [19] A. VAN DER SCHAFT, Positive feedback interconnection of hamiltonian systems., in CDC/ECC, 2011, pp. 6510–6515.
- [20] A. VAN DER SCHAFT, Interconnections of input-output hamiltonian systems with dissipation, in 2016 IEEE 55th Conference on Decision and Control (CDC), IEEE, 2016, pp. 4686–4691.
- [21] M. VOIGT AND P. BENNER, Passivity enforcement of descriptor systems via structured perturbation of Hamiltonian matrix pencils, in Talk at Meeting of the GAMM Activity Group Dynamics and Control Theory, Linz, 2011.
- [22] Y. WANG, Z. ZHANG, C. KOH, G. PANG, AND N. WONG, PEDS: Passivity enforcement for descriptor systems via Hamiltoniansymplectic matrix pencil perturbation, in, 2010 (2010), pp. 800– 807.
- [23] D. G. WILSON, R. D. ROBINETT, G. G. PARKER, AND G. P. STARR, Augmented sliding mode control for flexible link manipulators, Journal of Intelligent and Robotic Systems, 34 (2002), pp. 415–430.
- [24] J. XIONG, I. R. PETERSEN, AND A. LANZON, A negative imaginary lemma and the stability of interconnections of linear negative imaginary systems, IEEE Transactions on Automatic Control, 55 (2010), pp. 2342–2347.