



Review

# Research Trends in Smart Cost-Effective Water Quality Monitoring and Modeling: Special Focus on Artificial Intelligence

Mithra Geetha <sup>1</sup>, Sumalatha Bonthula <sup>1</sup>, Somaya Al-Maadeed <sup>2</sup>, Hamad Al-Lohedan <sup>3</sup>, Jothi Ramalingam Rajabathar <sup>3</sup>, Selvaraj Arokiyaraj <sup>4</sup> and Kishor Kumar Sadasivuni <sup>1,5</sup>,\*

- Center for Advanced Materials, Qatar University, Doha P.O. Box 2713, Qatar; geethmithramg@gmail.com (M.G.); dr.sumalatha.bonthula@gmail.com (S.B.)
- Department of Computer Science and Engineering, Qatar University, Doha P.O. Box 2713, Qatar; s\_alali@qu.edu.qa
- Surfactant Research Chair, Department of Chemistry, College of Science, King Saud University, P.O. Box 2455, Riyadh 11451, Saudi Arabia; hlohedan@ksu.edu.sa (H.A.-L.); jrajabathar@ksu.edu.sa (J.R.R.)
- Department of Food Science and Biotechnology, Sejong University, Gwangjin-gu, Seoul 05006, Republic of Korea; arokiyaraj16@sejong.ac.kr
- Department of Mechanical and Industrial Engineering, Center for Advanced Materials, Qatar University, Doha P.O. Box 2713, Qatar
- \* Correspondence: kishor\_kumars@yahoo.com

**Abstract:** Numerous conventional methods are available for analyzing various water quality parameters to determine the water quality index. However, ongoing surveillance is necessary for large bodies of water. A water quality monitoring system supports a robust surface and groundwater ecosystem. Various tactics are used to improve aquatic habitats: identification of the precise chemical pollutants released into the aquatic environment; advancements in assessing ecological effects; and working on ways to enhance water quality through informing the public, communities, businesses, etc. In order to save the marine ecosystem and those who entirely depend on these enormous bodies of water, it is also crucial to continuously handle many data sets of water quality metrics. To predict the water quality index, this review paper provides an overview of water quality monitoring, the modeling and numerous sensors employed, and various artificial intelligence approaches. Various water quality models were proposed to assess pH, a few components, and alkalinity. Additionally, handling raw information for surface and groundwater quality metrics was studied using artificial intelligence techniques like neural networks.

**Keywords:** water quality parameters; water quality index; surface water; groundwater; monitoring; modeling; artificial intelligence

#### 1. Introduction

Humans depend most heavily on water as a renewable capital, but finding safe water is getting harder and harder. Two key causes of the global water crisis are an increase in population and a temperature rise. According to its availability, water can be divided into surface water and groundwater [1]. These two forms of water are contaminated due to household, industrial, and agricultural processes that can release various contaminants [2]. Chemical and biological contaminants in drinking water cause chronic and acute health problems when present in excess concentrations. Apart from the basic water testing methods, such as taste, odor, turbidity, color, and hardness, many other micro-approaches, such as microbial contamination; inorganic constituents, such as heavy metals; pesticides; fertilizers; organic compounds; and disinfectants contribute to major concerns for water quality. To increase the amount of freshwater available for human consumption, desalinating and treating salty water from a lake, estuary, sea, or underground aquifers is an



Citation: Geetha, M.; Bonthula, S.; Al-Maadeed, S.; Al-Lohedan, H.; Rajabathar, J.R.; Arokiyaraj, S.; Sadasivuni, K.K. Research Trends in Smart Cost-Effective Water Quality Monitoring and Modeling: Special Focus on Artificial Intelligence. *Water* 2023, 15, 3293. https://doi.org/ 10.3390/w15183293

Academic Editor: Dimitrios E. Alexakis

Received: 9 August 2023 Revised: 8 September 2023 Accepted: 9 September 2023 Published: 18 September 2023



Copyright: © 2023 by the authors. Licensee MDPI, Basel, Switzerland. This article is an open access article distributed under the terms and conditions of the Creative Commons Attribution (CC BY) license (https://creativecommons.org/licenses/by/4.0/).

Water 2023, 15, 3293 2 of 24

option. Managing water storage, delivery, or quality significantly harms human health and ecosystems. Water quality can be categorized into palatable, potable, contaminated, and infected water [3,4].

In 1984–1985, the initial version of the WHO Guidelines for Drinking Water Quality (GDWQ) was issued in a three-part series and subsequently updated. Comprehending and following these benchmarks is crucial to ensure that water quality remains within permissible boundaries, safeguarding human health and the ecosystem. The primary rationale behind advocating for guideline adoption rather than global benchmarks for drinking water quality is the favorable outcome achieved by embracing a risk-benefit strategy, whether in quantity or quality. This approach emphasizes preventive management throughout the entire water supply chain, from the source to the end user. This review article encompasses a broad spectrum of subjects related to monitoring water quality, modeling, using sensors, and applying artificial intelligence methodologies. This extensive coverage is distinctive because it is a comprehensive resource for individuals interested in this field. Its distinctive quality lies in its particular emphasis on artificial intelligence. This review paper thoroughly explores the integration of artificial intelligence techniques in the realms of water quality monitoring and modeling. This dedicated focus on this emerging technology stands out as a significant improvement compared with prior reviews, which may not have highlighted artificial intelligence to the same degree. Furthermore, this review article delves into advanced models for assessing water quality, particularly in relation to parameters such as pH and alkalinity. This represents an original contribution, as these models incorporate the most up-to-date research findings and offer a more precise evaluation of water quality compared with older models.

#### 2. Water Quality Monitoring

The broad concept of pollutant-free water involves several methods for analyzing water quality, including sample collection, sample preparation, measurements, and evaluation (Figure 1). For the analysis of water samples, suspended solids, and bottom material for the presence of organic and inorganic elements, techniques such as colorimeters, gas chromatography, AAS, ICP-MS, and photometers are used. Water quality is tested regularly to ensure safe drinking water for domestic, agricultural, and industrial purposes. Conventional methods such as qualitative analysis are used widely in laboratories and other organizations to identify these water parameters and determine the water quality index. However, these methods are laborious, time-consuming, and expensive over modern instrumental analytical techniques.

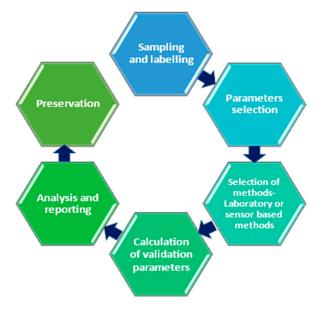


Figure 1. General flow of procedures for water quality analysis [4].

Water 2023, 15, 3293 3 of 24

A water quality monitoring system is vital in supporting a healthy ecosystem related to surface water and groundwater. To enhance aquatic ecosystems, particular strategies are adopted. This involves identifying the chemical pollutants that are disposed into the aquatic environment; improving the diagnostics of ecological impacts; and working on solutions to improve water quality by educating the public, communities, industrialists, etc. Water quality monitoring can be done by collecting and analyzing water samples through laboratory examination or with sensors recording data simultaneously. The cornerstone of water quality management is water quality monitoring. The water quality monitoring program follows local water quality guidelines. Water quality monitoring schemes are based on water, surface water, households, wastewater management in industrial and other applications, sewage water treatment, etc. The water quality parameters are selected according to the specific use of the water in irrigation, industries, and domestic and water bodies [4].

#### 3. Water Quality Index and Parameters

Chemical, physical, and biological characteristics are the three categories of water quality parameters [5,6]. Below is Table 1, which lists them all.

<b>Table 1.</b> Parameters of	water	quality.
-------------------------------	-------	----------

Physical	Chemical	Biological	Radioactive
Turbidity	pH, acidity, alkalinity	Bacteria	Alpha emitter
Temperature	Chloride and chlorine	Algae	Beta emitter
Color	Elements	Virus	
Taste	Hardness,	Protozoa	
Solids	DO, BOD, COD		
Electrical conductivity	Toxic substances		

An environmental monitoring program monitors the analyzed water quality parameters and compares them with the established criteria and permissible limits set by governing regional, national, and worldwide organizations (Table 2).

**Table 2.** WHO established standards for water quality parameters [7,8].

Parameters	Maximum Permissible Limit (mg/L)
TDSs	500
рН	8.50
Temperature (°C)	25.0
Iron	0.30
Nitrate	50.0
Chromium	0.05
Lead	0.01
Ammonia	0.20
Turbidity (NTU)	5.00
Copper	1.00
Arsenic	0.01
Ammonia	0.50
Phosphate	5.00
Sulfate	400

Water 2023, 15, 3293 4 of 24

### 4. Modern Water Quality Sensors

Water quality monitoring sensors are necessary to identify diverse biological and chemical pollutants in water. Additionally, factors such as size, speed, sensitivity, selectivity, chemical nature, and response time of potential sensors are considered to detect pollutants efficiently and selectively [9]. Industrial operations that release products related to agrochemical, plastic, textile, pharmaceutical, fuel, pesticide, and chemical processes are discharged into the environment and may damage the environment and living things because they contain poisonous chemical substances. Consequently, the creation of sensors for the detection of wastewater elements has drawn the attention of numerous scientists over the past ten years. Among these sensor technologies, chemical sensors are pivotal.

Many varieties of sensors are available in the market to measure water quality parameters, such as dissolved oxygen, suspended solids, salinity, BOD, COD, residual chlorine, conductivity, pH, and turbidity, where sensors such as a turbidity sensor, pH sensor, chlorine sensor, biosensor, dissolved oxygen sensor, nucleic-acid-based sensor, residual conductivity sensor, and salinity sensor are used [10] for water quality monitoring systems. Table 3 describes the types of sensors used in wastewater quality management.

**Table 3.** The types of sensors used in wastewater quality management.

Sensor	Types of Material	Parameters	LOD (µg/L)	Additional Information	Reference
	Graphite carbon	Lead and cadmium ions	0.006	Toxic free	[11]
Electrochemical	Carbon with immobilized silver hexacyanoferrate nanoparticles	Cyanide ions	0.025	Lower detection limit	[12]
	Nanocomposite of CTAB	Chlorophenol	0.178	Sensitive reading	[13]
-	Nickel-based materials	Phosphate	0.008	Poor electric conductivity	[14]
	4-hydroxy salophen cellulose membrane	Cd(II) ions	0.053	Lower time response	[15]
	PDMS with fibre-optic	Cu(II)	0.116	Minimum sample	[16]
	Optical fluorescent	Fe(III), Zinc ion, Hg(II)	0.187	Low-cost techniques	[17]
	Tri acetyl cellulose membrane	Cu(II)	0.005	Long lifetime	[18,19]
	Tri acetyl cellulose membrane	рН	0.178	High stability	[20,21]
	Piezophototronic	Methylene blue	0.087	Solar energy	[22]
Optical	Ultrasonics	Methylene blue, phenol red, and eosin dyes	0.147	Highly stable	[23]
	Monochromatic ultrasonic	Water surface position	0.167	Remote measurement	[24]
	ADCP	Temperature and salinity	0.547	Limited response due to complicated patterns	[25]
	Magnetite Fe <sub>3</sub> O <sub>4</sub>	Temperature transition	0.541	Compose of polyester polymer	[26]
	Magnetic nanocarbon hybrids	Temperature decay	0.008	Compose of graphene oxide	[27]

Water 2023, 15, 3293 5 of 24

Water plants' embedded sensors and smart gadgets need proactive monitoring to operate at their best. The above table gives information about some sensors used in water quality monitoring and management [24].

#### 5. Online Water Quality Monitoring System

To monitor the water quality in various distribution systems and water sources in real time, online water quality monitoring (OWQM) is used. These OWQM systems use online instrumentation technologies. These technologies have allowed for significant progress in water treatment plant operation and surveillance of source waters. A recent study assessed real-time water quality monitoring with chemical sensors for long-term use consideration [28–30].

The systems can access real-time monitoring of the water quality parameters on computers and mobile devices, if applicable, through the cloud server. The electronic devices will immediately receive a warning if the wastewater quality exceeds a set of values, allowing them to cease the effluent discharge. Hence, the problem can be fixed. In Figure 2 below, an online water analysis system is presented; fourteen buoys were installed in a freshwater lake, where each one was equipped with three ion-selective electrodes that detect the concentration of ammonium ions, along with nitrate and chloride. Wireless connection between the buoys was implemented using global system for mobile communications (GSM) and general packet radio services (GPRS) protocols. The data was accumulated in a single place. The data was accessible via the Internet, allowing for real-time control of the system performance.

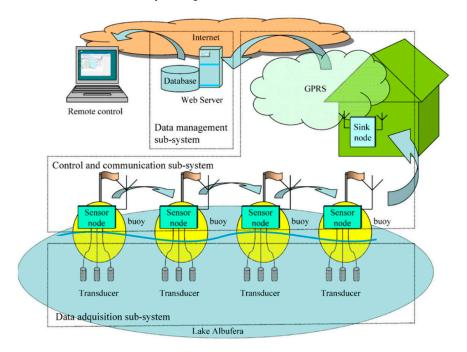


Figure 2. A wireless sensor network approach for distributed online chemical analysis of water [31].

Various management decisions are made using data from water quality sensors. These include determining compliance with statutory water quality requirements, organizing hydrant flushing, confirming water quality modeling, and implementing a contamination warning system (CWS). These include identifying compliance with regulatory water quality requirements, verifying water quality modeling, planning hydrant flushing, and implementing a CWS.

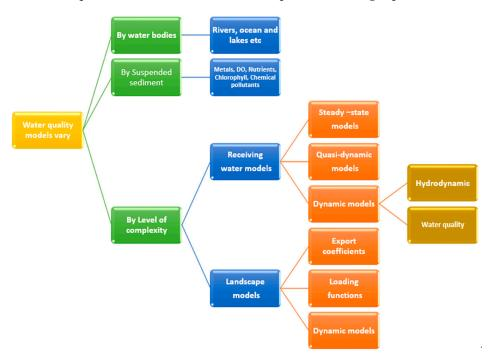
#### 6. Water Quality Modeling

Pollutant fate, transport, and degradation in a natural water body system are represented mathematically in water quality modeling. Natural water systems are very

Water 2023, 15, 3293 6 of 24

complicated and highly organized systems. When a pollutant is added to a water body, the concentration may increase or decrease within the system due to the interaction between mass transfer and kinetic processes. A range of chemical, physical, and biological processes govern the transport and modification of the water quality parameters in water bodies [32]. Water quality models vary regarding waterbodies, such as rivers, lakes, estuaries, oceans, and groundwater; complexity; and suspended sediment, metals, dissolved oxygen, nutrients, chlorophyll, organic chemicals (SVOCs, persistent, bioaccumulative chemicals), and pollutants.

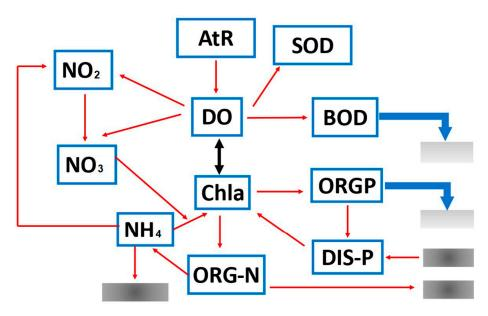
Water quality modeling comprises a larger management process. The criteria for selecting water quality modeling are applicability, cost, familiarity [32], waterbody type, water quality simulation capabilities, ease of access to the software source code [33], etc. To achieve a satisfactory result, each model must be calibrated and validated. Each water quality model (Figure 3) has its characteristics and is designed according to the requirement, as given in Figure 4. Over time, various models have been created, including BASIN, QUAL, EFDC, QUASAR, OTIS, and Streeter-Phelps, which are intended to simulate the mechanisms regulating the water quality of surface waters. Although useful, none of these models was truly created to represent the water quality in rivers affected by acidification [33]. PHREEQ C and OTIS can simulate the mixing and movement of non-conservative contaminants in streams. When simulating mixing, PHREEQ C considers dilution's effects. It can also equilibrate the mixed solution to a specific solid or gas phase [34].



**Figure 3.** Various water quality models.

To estimate the pH and alkalinity in river water, the model in [35] calculates the pH and the associated alkalinity in the mixing zone when acidic water is dumped into a river, as shown in Figure 5. The velocity, pH, alkalinity, and temperature of the river water and the acid discharge serve as the model's inputs. There were two simulated situations: first, assuming a constant flow when there is a change of pH in acidic discharge, and second, when pH is constant, assuming an altered flow of the acidic discharge. The model considers the impact of carbonic acid, and the investigator stated that the calculated values agree with the laboratory's findings. The outcome of the Zambezi River contamination in Mozambique was predicted using the model configuration. Also, the investigator disclosed that the model might be applied to foresee the potential effects of acid releases in rivers that were not previously well-monitored [36].

Water 2023, 15, 3293 7 of 24



**Figure 4.** Basic water quality model. BOD—biological oxygen demand, Chla—chlorophyll a (algae), DO—dissolved oxygen,  $NO_2$ —nitrite, AtR—atmospheric reaeration,  $NO_3$ —nitrate,  $NH_4$ —ammonia, ORG-N—organic nitrogen, SOD—sediment oxygen demand, ORG-P—organic phosphorus, DIS-P—dissolved phosphorus.

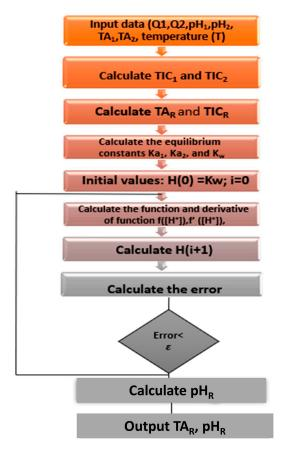


Figure 5. Workflow diagram of the model for estimating pH and the resulting alkalinity.

# 7. Artificial Intelligence in Water Quality Management

Water quality models end up with a huge collection of mathematical, chemical, and statistical data. Due to the large amount of data obtained from various water bodies to predict water quality index from the water quality parameters, predicting, modeling, and

Water 2023, 15, 3293 8 of 24

making relevant data-based decisions is complex. Hence, artificial intelligence (AI) plays a major role. Hence, the analysis and prediction of water quality models must use artificial intelligence. Artificial intelligence models examine the architecture for device management and monitoring water quality trends (Figure 6).

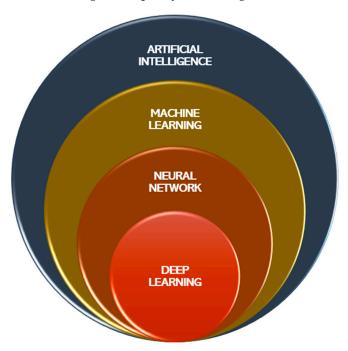


Figure 6. Schematic diagram for the relationship between artificial intelligence and deep learning.

AI models can be used for surface water quality monitoring and assessment in lakes, rivers, seas, and water reservoirs. The significant advantages of AI in water quality monitoring and assessment are that it is fast, efficient, low-cost, and can be used for the real-time monitoring and prediction of water quality. According to a recent study and literature analysis, machine learning models perform well in examining the quality of surface waters. Data collection, suitable algorithm selection, model training, and model validation must be done before implementing machine learning [37].

#### 8. Pros and Cons of Artificial Intelligence in Water Quality Monitoring and Modeling

Monitoring and modeling water quality are crucial components of environmental supervision, and using artificial intelligence (AI) techniques holds the promise of completely transforming these domains. Figure 7 illustrates the advantages and disadvantages associated with the application of AI techniques in the realms of water quality monitoring and modeling.

AI techniques, particularly those encompassing machine learning algorithms, can examine extensive datasets with remarkable accuracy and precision, pinpointing subtle shifts in water quality that might elude traditional methods. Through real-time monitoring, AI facilitates the swift identification of alterations in water quality parameters, enabling prompt responses to pollution incidents or shifts in environmental circumstances. The deployment of AI algorithms can automate data collection, processing, and analysis, minimizing reliance on manual labor and heightening the efficiency of monitoring initiatives. Predicting trends in water quality and issuing early alerts concerning potential pollution occurrences are among the capabilities of AI models, aiding authorities in adopting preemptive measures to thwart contamination. These methodologies excel at detecting intricate patterns in water quality data that could pose challenges for human analysts to decipher, assisting in pinpointing pollution origins and factors influencing water quality. As AI models amass more data, they evolve and enhance their predictive capabilities, resulting in improved forecasts and more refined models. Although the initial setup expenses for AI

Water 2023, 15, 3293 9 of 24

systems can be substantial, they ultimately pave the way for cost savings by streamlining monitoring procedures and diminishing the need for constant manual intervention.

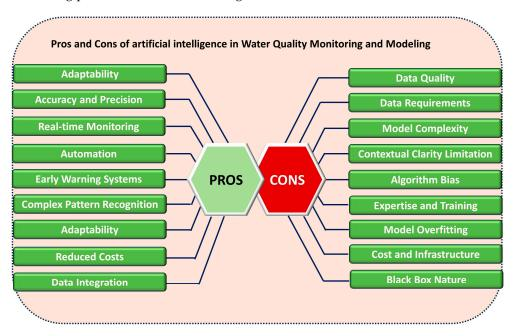


Figure 7. Pros and cons of artificial intelligence in water quality monitoring and modeling.

Beyond these benefits, certain drawbacks accompany using AI techniques in water quality monitoring and modeling. AI models are heavily reliant on precise and representative data. If the input data is erroneous or biased, the predictions and analyses generated by AI models may also lack reliability. Numerous AI methods, particularly those involving deep learning models, necessitate substantial data for effective training. Situations might arise where an adequate historical dataset is not accessible. Certain AI models, like deep neural networks, possess complexity that requires intricate interpretation. This complexity could impede comprehension and trust in outcomes, especially within regulatory or decision-making contexts. AI methods exhibit a deficiency in contextual understanding and domain expertise, possibly resulting in the misconstruction of specific data patterns or occurrences. Without meticulous design and rigorous testing, AI algorithms might inherit biases embedded in the training data, potentially resulting in unjust or inaccurate evaluations, particularly in applications with social sensitivities. Implementing AI methods requires individuals possessing specialized proficiencies in water quality management and AI technologies, which is a resource that might not be readily accessible in all geographic areas. There exists a risk of overfitting, whereby AI models excel when using training data but struggle to generalize to novel, unseen data. Additionally, AI models can be sensitive to external variables, such as alterations in climate, land use, or infrastructure, which might not be adequately represented in the training data.

## 9. Machine Learning in Surface Water Quality Management

As a powerful data analysis approach, machine learning is widely used to identify patterns or make predictions based on big data generated from different scenarios. A recent review article on the application of machine learning in water quality evaluation states that machine learning is widely used as a powerful tool to predict water quality, optimize water resource allocation, manage water resource shortages, etc. Table 4 gives information about a series of AI models for surface water quality prediction.

Water 2023, 15, 3293 10 of 24

<b>Table 4.</b> Junimary of application of unferent types of neural networks in water quanty mornioring	<b>Table 4.</b> Summary	y of application of different types	of neural networks in water of	quality monitoring.
---	-------------------------	-------------------------------------	--------------------------------	---------------------

Location	Model	Size of Input Data	Input Parameters	References
Surabaya River, Indonesia	ANN	12 years (monthly)	BOD, COD, DO, pH, temperature	[38]
Aiyi River, China	ANN	Unclear	12 parameters	[39]
Yipin River, Huaxi River, Wubu river, China	MLP	2 years (monthly)	Temperature, pH, PI, EC, TP, NH <sub>3</sub> -N, TN and COD	[40]
2 lakes, Tezpur University, India	ANN	4 months (every 5 days)	TSSs, BOD	[41]
Yamuna River, India	ANFIS, BPNN, SVM, ARIMA	14 years (monthly)	DO	[42]
Gorganrood Basin, Iran	ANFIS	18 years (monthly)	EC, SAR, TH	[43]
Wadden Sea, The Netherlands	-	Variable	Color, turbidity, TSSs, salinity, temperature, and chlorophyll	[44]
Hooghly River, India	NN-CS, NN-GA, NN-PSO	-	pH, chlorides, TH, TA, turbidity and residual chlorine	[44]
Saint John River, Canada	BPNN	-	Turbidity, TSSs, TS, TDSs, COD, BOD, DO, PH, EC, temperature	[43]
Langat River and Klang River, Malaysia	RBF, BPNN	10 years (monthly)	DO, BOD, COD, NH <sub>3</sub> -N, TSSs, and pH	[45]

In another review article based on AI for surface water quality monitoring and assessment, literature analysis focused on the location of experiments, methods used, the input parameters, and the output metrics applied. Figure 8 shows the last decade's most frequently used neural network models for surface water quality monitoring and assessment [43].

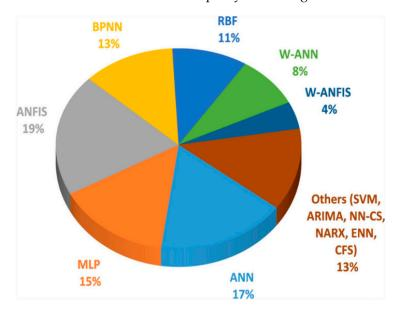


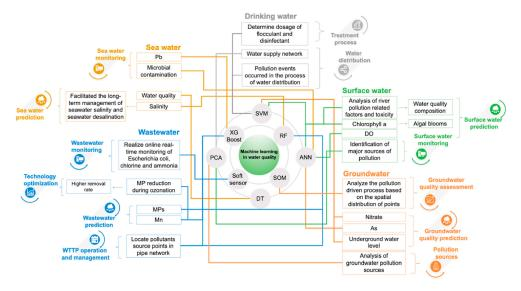
Figure 8. Frequency of application of neural networks in WQA.

In another comprehensive review [40] that stated that machine learning is widely used in water quality monitoring and prediction, the performance of 45 machine learning algorithms was evaluated in different water environments, such as surface water, groundwater, drinking water, sewage, and seawater.

Water 2023, 15, 3293 11 of 24

#### 10. Neural Network Models for Prediction of WQI

Artificial neural network models, specifically the long short-term memory (LSTM) deep learning algorithm and nonlinear autoregressive neural network (NARNET), have been created for WQI prediction (Figure 9).



**Figure 9.** Different machine learning algorithms in different water management and treatment systems. XG Boost, extreme gradient boosting; DO, dissolved oxygen; ANN, artificial neural network; RF, random forest; SOM, self-organizing map; DT, decision tree; SVM, support vector machine; PCA, principal component analysis; MP, micropollutant [46].

Three machine learning techniques have also been utilized for WQC forecasting: support vector machine (SVM), naive Bayes, and K-nearest neighbor (K-NN) [47]. In another study, researchers used 1679 samples and divided the data into 1119 samples for training, 280 for testing, and 280 for validation. The datasets contained 1679 samples from 666 different rivers and lake sources acquired from different locations in India.

Artificial intelligence (AI) models were applied to predict and classify the WQI. An alternative AI method is employed to predict water quality by using minimal and available water quality parameters. The dataset includes seven important parameters: DO, BOD, nitrate, pH, conductivity, fecal coliform, and total coliform. The FFNN algorithm was used to classify the WQC data (Figure 10). The proposed methodology was statistically evaluated and tested. The following conclusions were given.

An advanced AI ANFIS model could be developed to predict the WQI by selecting important parameters from a standard dataset. Notably, prediction values were very close to the observation values. Machine learning algorithms, namely, FFNN and KNN, were developed for WQC. The FFNN outperformed KNN in WQC. The classification results of the FFNN were superior to those of the KNN algorithm. In another study [35], for irrigation purposes, the water quality of Ele River Nnewi, Anambra State, was analyzed for a year for water quality index at four different locations regarded as points by using an artificial neural network (ANN). The parameters comprised sodium (Na), electrical conductivity (EC), pH, and TDSs. The investigator stated that a very good prediction was made using an artificial neural network model of the real data set for water quality.

The feed-forward multi-layer neural network (FFMNN) model was used for performance evaluation, as shown in Table 5. The model's performance was assessed based on the developed ANN model's training, testing, and forecasting phases. The model's performance was examined by applying the coefficient of multiple determination R2 and root-mean-squared error (RMSE). For the testing, training, and forecast models, the R2 values frequently seemed to differ in the second decimal place, correspondingly.

Water 2023, 15, 3293 12 of 24

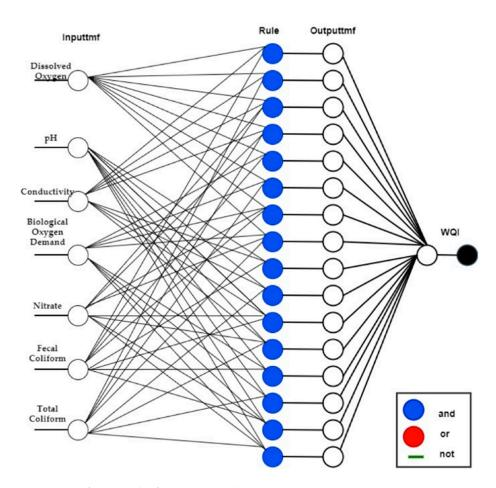


Figure 10. A framework of ANFIS to predict WQI.

**Table 5.** Statistical measurement of the trained, test, and forecast model with the parameters pH, total dissolved solids (TDSs); sodium (Na; mg/L), and electrical conductivity (EC; decisiemens per meter). P1, P2, P3, and P4 are the statistical trial numbers.

Parameters	Stat. Measurement	P1	P2	Р3	P4
	RSQUAD TRAIN	0.981	0.983	0.982	0.990
рН	RSQUAD TEST	0.956	0.955	0.959	0.955
pπ	RSQUAD FORECAST	0.962	0.965	0.959	0.948
	RMSE	0.048	0.022	0.026	0.043
	RSQUAD TRAIN	0.981	0.985	0.982	0.981
TDSs	RSQUAD TEST	0.959	0.970	0.964	0.954
11058	RSQUAD FORECAST	0.947	0.965	0.949	0.945
	RMSE	0.043	0.046	0.011	0.055
	RSQUAD TRAIN	0.989	0.982	0.984	0.982
EC	RSQUAD TEST	0.967	0.959	0.951	0.954
EC	RSQUAD FORECAST	0.952	0.953	0.946	0.947
	RMSE	0.015	0.017	0.028	0.080
	RSQUAD TRAIN	0.986	0.984	0.988	0.985
Na	RSQUAD TEST	0.966	0.953	0.968	0.956
	RSQUAD FORECAST	0.961	0.958	0.950	0.949
	RMSE	0.031	0.067	0.023	0.013

Water 2023, 15, 3293 13 of 24

#### 11. AI Model for Estimation of Arsenic

In Figures 11 and 12 below describing a study on arsenic, the investigator [47,48] took seven machine learning models—generalized regression neural network (GRNN), multilayer perceptron neural network (MLP), multivariate adaptive regression spline (MARS), extreme gradient boosting (XGB), decision tree (DT), light gradient boosting (LGB), and random forest (RF) (Figure 13)—and applied them to simulate the concentration of arsenic (As) in several water sources (surface and groundwater) in Tarkwa, Ghana.

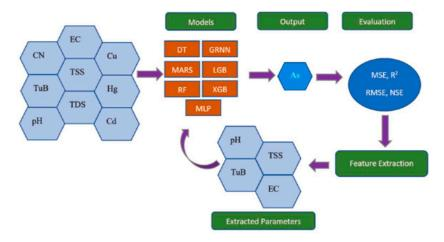


Figure 11. Workflow diagram for estimating arsenic (with permission from [49]).

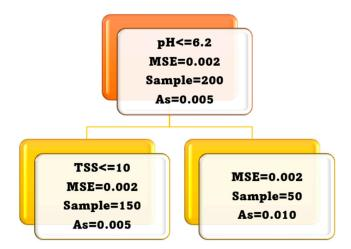


Figure 12. Diagram for decision tree for modeling of arsenic.

The study's findings suggested that the input variables copper (Cu), mercury (Hg), cyanide (Cn), cadmium (Cd), arsenic (As), total dissolved solids (TDSs), total suspended solids (TSSs), turbidity (TuB), electrical conductivity (EC), and pH were determined for a total of 387 water samples collected in 2015 from the study area's surface water, groundwater, and drinking water systems. The machine learning techniques employed were LGB, XGB, and GRNN. The predictive performance was attained using DT and RF models. In this study, machine learning techniques were employed to estimate the concentration of arsenic.

In another study, the physiochemical parameters and simple field measurements were assessed by using ANNs for the estimation of nitrate ( $\mathrm{NO^{3-}}$ ) concentrations in groundwater (Figure 14). The simulation findings show that when the right input parameters and the ANNs' ideal structures are found, ANNs can be used to detect groundwater nitrate pollution and for any different dataset in the same region. The models use meteorological, location, land use, and hydrogeochemical data to predict pollution levels.

Water 2023, 15, 3293 14 of 24

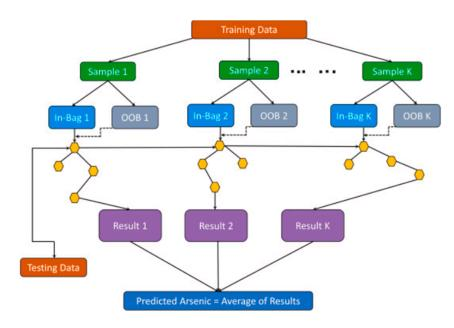


Figure 13. Flow chart for random forest algorithm.

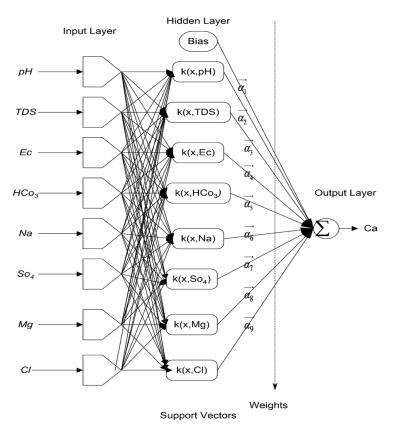


Figure 14. Structure of ANN model for predicting water quality component (Ca).

A neural network, which is a subset of machine learning, consists of the input layer, output layer, and a few hidden layers between the input and output layers. The experimental or observed data is considered the input layer (Figure 15). The results are summarized in the output layer. This output layer is considered for summarizing parallel computation results in the middle layer. The results performed in each neuron are subsequently considered the input for the next network layer.

Water 2023, 15, 3293 15 of 24

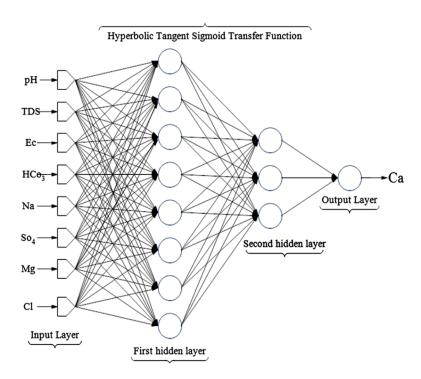
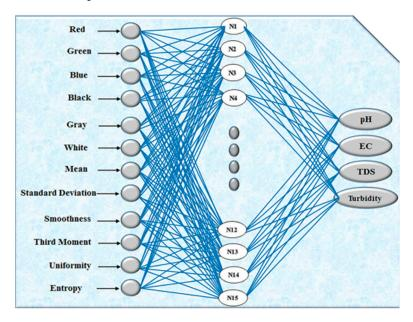


Figure 15. Hyperbolic tangent structure of ANN model for predicting water quality component (Ca).

#### 12. Neural Network Model for Estimation of Calcium

In an investigation [49] to predict the Tireh River's (Iran) water quality components, artificial intelligence methods, such as artificial neural network (ANN), group method of data handling (GMDH), and support vector machine SVM, were employed.

A recent research study developed a new Android smartphone app for estimating four water quality parameters: total dissolved solids (TDSs), electrical conductivity (EC), pH, and turbidity in fishponds. An image capture from the samples using contact imaging sensor techniques [16] is given in Figure 16. To estimate these four parameters, 12 features were extracted from each image. The artificial neural network models were fed with features as input.



**Figure 16.** Structure of ANN model for predicting water quality parameters. (EC, TDSs, turbidity, and pH).

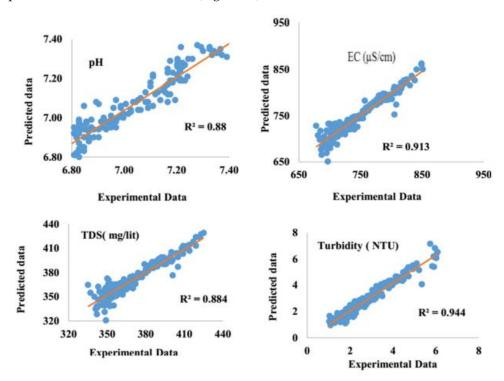
Water 2023, 15, 3293 16 of 24

The RMSE and R2 parameters evaluated the models' efficacy. The results state that the network with a structure of 12–15–4 was selected as the best model. This approach was effectively applied to an Android smartphone app called Water App. In order to test the app on a smartphone, the model's performance was evaluated once by using more recent images. According to the results, R2 and RMSE values are given above in Table 6.

Parameters	R2	RMSE	R2 from the Water App
рН	0.913	0.054	0.88
TDSs	0.993	1.835	0.884
EC	0.994	3.766	0.913
Turbidity	0.958	0.262	0.944

#### 13. Machine Learning in Ground Water Quality Management

Like surface water, groundwater quality comprises biological, chemical, and physical characteristics. Most of the time, researchers are most concerned about groundwater's biological and chemical characteristics, as it has no distinct flavor, odor, or color, and the temperature remains constant most of the time. Mineral ions are naturally present in groundwater. The groundwater, which is rich in mineral ions, slowly dissolves from sediments, soil particles, and rocks when water flows over mineral surfaces in the aquifer's pores and the unsaturated zone (Figure 17).



**Figure 17.** Evaluation of developed WaterApp for water quality parameters; included with permission from [16] open access.

Groundwater contamination is a major problem that poses serious threats to human health and environmental quality worldwide. It may be due to various human activities, such as industrial, agricultural, and other related activities, leading to the leaching of organic matter, pesticides, and nitrates deep into the aquifer. Human actions can lead to groundwater pollution, altering its natural properties that influence the ease of groundwater movement. To predict groundwater contamination, groundwater vulnerability assessment is used.

Water 2023, 15, 3293 17 of 24

Numerous factors impact groundwater vulnerability, including anthropogenic activities (mining, the application of agricultural chemicals, land-use type, and other similar activities in the region); natural influences, such as rainfall; and the intrinsic characteristics of the aquifer system (depth to groundwater, topography) [17]. The groundwater vulnerability assessment (GVA) methods can be categorized into four groups. The GVA methods are further classified and are shown in Figure 18.

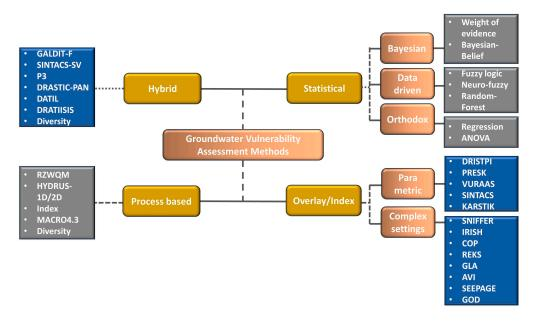


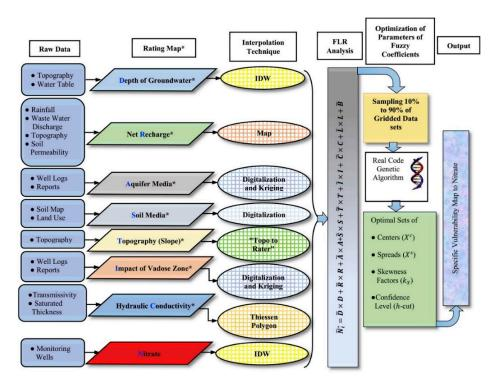
Figure 18. Classification of GVA methods.

An increase in nitrate concentration is a major groundwater quality issue that needs to be assessed and monitored. In a research study [6] to map the groundwater vulnerability of an urban aquifer for nitrate contamination, a fuzzy optimization model study was conducted to determine the eight factors, where the impacts of the vadose zone, topography, recharge, water table depth, aquifer media, soil media, land use, and hydraulic conductivity were considered and rated. A fuzzy linear regression was generated using a modified version of the DRASTIC methodology between the values of eight factors and corresponding nitrate concentration in groundwater. The aquifer of Mashhad urban (northeast of Iran) was chosen to evaluate the proposed model. Fuzzy linear regression (FLR) analysis was conducted between the gridded rating of the eight parameters D, R, A, S, T, I, C, and L as independent variables and the corresponding nitrate concentration (N) as dependent variable (Figure 19).

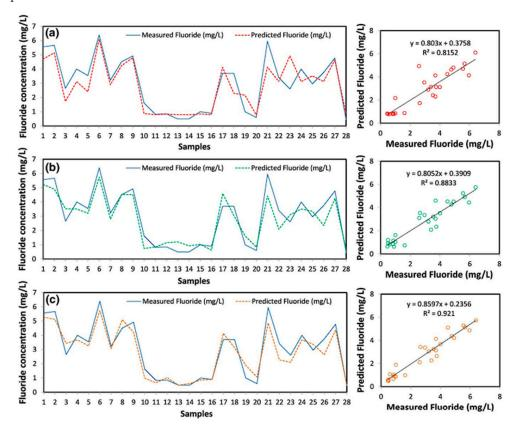
Millions of people are affected by the natural occurrence of high fluoride concentrations in groundwater, notably in the Global South. Since fluoride is odorless, tasteless, and transparent, its presence in groundwater can remain undetected until the source is tested. In an investigation to predict the fluorine contamination in groundwater in the Maku area of northwest Iran, a comparative study was made with three machine learning algorithms, namely, ELM, SVM, and MLP. The outcomes showed that the ELM models outperformed the MLP and SVM models for the prediction of fluoride contamination (Figure 20) [11].

The study found that the SVM model with the RBF kernel function outperformed the linear-, sigmoid- and polynomial-kernel-function-based models. The radial basis and hard-limit functions, among the utilized activation functions, showed the best and worst performances for ELM models, respectively. During model development trials, it was observed that ELM models learned faster than the other models, while the SVM models had the highest computation time.

Water 2023, 15, 3293 18 of 24



**Figure 19.** Flow chart to determine the specific vulnerability mapping of nitrate using the proposed model.



**Figure 20.** The performances of the models developed for predicting fluoride content in the testing stage: (a) MLPs, (b) SVM, and (c) ELM; included with permission from [11] open access.

Water 2023, 15, 3293 19 of 24

# 14. Directions of Further Research and Methods Development for Water Quality Monitoring and Modeling

Prospective research directions and advancements in applying artificial intelligence (AI) to water quality monitoring and modeling hold immense promise for advancing environmental management. One notable avenue for exploration is integrating data from diverse sources, such as satellite imagery, Internet of things (IoT) sensors, and contributions from citizen science initiatives. This approach presents a bright outlook for improving our understanding of water quality. As depicted in Figure 21, developing techniques to amalgamate and harmonize these disparate datasets effectively can enhance the accuracy and comprehensiveness of assessments related to water quality. By merging information from these various origins, researchers can gain a more holistic view of environmental conditions, allowing for more precise and informed decision-making in environmental management.

# Directions of Future Research and Methods in Water Quality Monitoring and Modeling

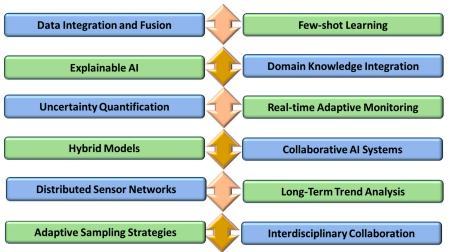


Figure 21. Future research and methods in water quality monitoring and modeling.

Another compelling research direction involves investigating strategies that enable AI models, initially trained on a specific region or body of water, to generalize their knowledge to similar yet previously unobserved areas. This approach is particularly valuable in situations where historical data is limited or unavailable. By devising methods for transferring knowledge from one context to another, researchers can extend the applicability of AI models, making them more versatile and adaptable to different environmental settings.

Additionally, there is a pressing need to focus on enhancing the interpretability of AI models, particularly those based on deep learning architectures. AI systems, especially complex neural networks, often operate as "black boxes," making it challenging to understand the rationale behind their decisions. To foster greater trust and acceptance of AI applications in water quality monitoring and modeling, it is essential to develop methods that provide coherent explanations for the decisions made by these algorithms. This transparency can help stakeholders, including environmental managers and the public, to better comprehend AI-driven insights and recommendations, ultimately leading to more effective and responsible environmental management practices. The future of AI in water quality management lies in the integration of diverse data sources, the generalization of AI models to new environments, and the enhancement of model interpretability. These research directions hold the potential to significantly advance our ability to monitor, model, and manage water quality, thereby contributing to more sustainable and informed environmental stewardship.

The collaboration between artificial intelligence (AI) and water quality specialists, with each contributing their unique strengths, offers the potential to achieve significantly

Water 2023, 15, 3293 20 of 24

improved and more precise modeling outcomes for water quality management. One critical area of focus is the development of techniques to assess and quantify the uncertainty associated with AI-generated forecasts. This step is of paramount importance for decision-making processes and for establishing the reliability of insights generated by AI systems. Uncertainty quantification helps decision-makers understand the confidence they can place in AI-based predictions, which is crucial when making informed choices about water quality management. It provides a way to communicate the level of risk or uncertainty associated with specific AI-generated insights to stakeholders, enhancing transparency and trust in the decision-making process.

Moreover, there is a need to explore AI methodologies that can adapt flexibly and in real time to changing circumstances. In dynamic and rapidly evolving environments, such as those found in water quality monitoring, the ability of AI systems to adjust their models and predictions in response to new data or emerging trends is invaluable. This adaptability enables more agile and responsive monitoring strategies, ensuring that decision-makers can stay ahead of challenges and take timely actions to address water quality issues.

Another promising research direction involves the fusion of traditional physical models with AI-driven approaches. Integrating AI into existing modeling frameworks can offer several advantages. It can enhance the accuracy of predictions by leveraging the datacentric capabilities of AI, which can capture complex relationships that may be challenging to represent using conventional physical models alone. Additionally, this integration allows for a more comprehensive understanding of the underlying physical principles governing water quality. Through traditional modeling methods, AI can help identify patterns and interactions that may not be readily apparent. By combining the strengths of both approaches, researchers and water quality specialists can benefit from a more robust and effective modeling framework. The synergy between AI and domain expertise in water quality management can lead to superior modeling outcomes. Researchers should focus on quantifying uncertainty, enabling real-time adaptability, and integrating AI with existing physical models to enhance the accuracy and reliability of water quality predictions. These efforts can contribute to more effective and informed decision-making in the field of water quality management.

Addressing bias, equity, and ethical considerations within AI models is paramount, especially in water quality management applications. First, ensuring that AI methods do not perpetuate or exacerbate existing societal disparities is crucial. This entails rigorous evaluation and mitigation of bias in AI algorithms to prevent them from unfairly impacting certain communities or groups. Water quality management should prioritize fairness, ensuring that the benefits and burdens of AI-driven solutions are equitably distributed across populations. This includes addressing issues like environmental justice to ensure that vulnerable communities are not disproportionately affected by water quality problems. Second, developing AI systems that facilitate cooperation between automated algorithms and human experts is essential. Interactive interfaces that allow experts to guide AI models or make context-specific adjustments can enhance the synergy between human knowledge and AI capabilities. This approach leverages the strengths of both AI and human expertise, resulting in more effective and reliable decision-making in water quality management.

Another research direction involves using AI to optimize and manage sensor networks for efficient data collection over vast water bodies. This can significantly reduce the cost and resource requirements associated with monitoring water quality on a large scale. AI-driven techniques can help in the strategic placement of sensors, ensuring that data collection is maximized where it matters most. Additionally, the focus should be on developing AI techniques capable of identifying and analyzing long-term trends in water quality data. Understanding the effects of persistent phenomena like climate change and urbanization over extended timeframes is critical for informed decision-making. AI can assist in recognizing these trends, helping water quality specialists anticipate and address long-term challenges.

Water 2023, 15, 3293 21 of 24

Furthermore, the formulation of AI-driven strategies for optimizing sampling methodologies is essential. This includes determining the best locations and timings for data collection to maximize information acquisition and model accuracy. AI can assist in optimizing the allocation of resources, ensuring that data collection efforts are efficient and cost-effective. Fostering collaboration between AI researchers, environmental scientists, policymakers, and stakeholders is crucial. This multidisciplinary approach ensures that AI solutions are developed with a deep understanding of real-world challenges and can be effectively applied in practice. It encourages the co-creation of AI-driven solutions that address the specific needs and priorities of the water quality management community. By pursuing these research avenues and continually advancing AI methodologies, the field of water quality monitoring and modeling can harness technological capabilities to gain deeper insights into, manage, and safeguard invaluable water resources while ensuring fairness, equity, and ethical considerations are upheld throughout the process.

#### 15. Conclusions

Sensors are crucial in aiding researchers when specific target locations are inaccessible due to challenging weather conditions, deep water bodies, extreme temperatures, salinity, pressure variations, and similar factors. The development of sensor technologies becomes essential for swiftly and precisely detecting contaminants. Such outcomes can contribute to reducing the consumption of low-quality water, conserving water resources for future generations, and mitigating the prevalence of severe diseases. The necessity to assess pollution levels emerged as a solution, involving creating models and forecasts. This task incurs significant investments in time, labor, resources, and manual efforts. Artificial intelligence models were established using extensive data from diverse water bodies gathered across various locations to predict and categorize drinking water quality. The integration of Internet of things (IoT) technology brought forth a range of advantages alongside the pre-existing sensor-based monitoring systems. These advantages encompass remote system operation, cost reduction through minimized frequency of checks, seamless communication, real-time monitoring of water volume, and more.

Additionally, real-time notifications empower authorities to make timely decisions. While AI techniques hold immense potential to revolutionize water quality monitoring and modeling, their successful application demands careful consideration of data accuracy, model transparency, potential biases, and domain expertise. A well-balanced approach that combines the strengths of AI with conventional monitoring methods can yield more precise and actionable insights, consequently enhancing the efficacy of water quality management. The mention of utilizing artificial intelligence techniques, including neural networks, to manage raw data pertaining to surface and groundwater quality metrics is a specific and potentially innovative aspect of this review. This approach is beneficial for addressing the challenges associated with handling and interpreting extensive datasets, which are critical for maintaining continuous water quality monitoring. In addition, this article explores advancements in the assessment of ecological impacts resulting from water quality concerns, which is a unique feature. Understanding the broader environmental repercussions of water quality issues is indispensable for effectively managing and preserving aquatic ecosystems.

Moreover, the reference to disseminating information to the public, communities, and businesses emphasizes the wider societal implications of water quality monitoring. This review article provides valuable insights into raising awareness and engaging stakeholders. Apart from this, this review paper offers practical guidance on applying artificial intelligence techniques to cost-effective water quality monitoring, representing a distinctive advantage. Such practical recommendations serve as a bridge between research findings and their real-world implementation.

**Author Contributions:** Conceptualization, K.K.S. and S.B.; investigation, S.A.-M.; resources H.A.-L.; data curation, S.A.; writing—original draft preparation, M.G.; writing—review and editing, J.R.R.; visualization, S.A.-M.; supervision. All authors have read and agreed to the published version of the manuscript.

Water 2023, 15, 3293 22 of 24

**Funding:** This work was supported by the Qatar National Research Fund under grant no. MME03-1226-210042. The statements made herein are solely the responsibility of the authors.

**Data Availability Statement:** The data used to support the findings of this study are available from the corresponding author upon request.

**Conflicts of Interest:** The authors declare no conflict of interest.

#### **Abbreviations**

World Health Organization WHO Guidelines for Drinking Water Quality **GDWQ** Atomic absorption spectroscopy AAS Inductively coupled plasma mass spectrometry ICP-MS DO Dissolved oxygen BOD Biochemical oxygen demand COD Chemical oxygen demand Nephelometric turbidity unit NTU Online water quality monitoring **OWQM** Global system for mobile communications **GSM GPRS** General packet radio services Contamination warning system **CWS** Semi-volatile organic compounds **SVOCs** Water Quality Analysis Simulation Program WASP Better Assessment Integrating Point and Nonpoint Sources **BASINS** Environmental Fluid Dynamics Code **EFDC** Quality Simulation Along River Systems **QUASAR** One-Dimensional Transport with Inflow and Storage **OTIS** Adaptive neuro-fuzzy inference system **ANFIS** Feed-forward neural network **FFNN** K-nearest neighbor **KNN** 

#### References

- 1. Ahamad, K.U.; Raj, P.; Barbhuiya, N.H.; Deep, A. Surface water quality modeling by regression analysis and artificial neural network. In *Advances in Waste Management*; Kalamdhad, A., Singh, J., Dhamodharan, K., Eds.; Springer: Singapore, 2019. [CrossRef]
- 2. Allawi, M.F.; Jaafar, O.; Hamzah, F.M.; Abdullah, S.M.S.; El-shafie, A. Review on applications of artificial intelligence methods for dam and reservoir-hydro-environment models. *Environ. Sci. Pollut. Res.* **2018**, 25, 13446–13469. [CrossRef]
- 3. Ashok, L.; Doug, H.; Tribeni, S. Application of CCME Water Quality Index to monitor water quality: A case study of the Mackenzie River Basin, Canada. *Environ. Monit. Assess.* **2006**, *113*, 411–429.
- 4. Azad, A.; Karami, H.; Farzin, S.; Saeedian, A.; Kashi, H.; Sayyahi, F. Prediction of water quality parameters using ANFIS optimized by intelligence algorithms. *KSCE J. Civ. Eng.* **2018**, 22, 2206–2213. [CrossRef]
- 5. Brehm, J.M.; Eisenhauer, B.W.; Eisenhauer, B.W.; Stedman, R.C. Environmental concern: Examining the role of place meaning and place attachment. *Soc. Nat. Resour.* **2013**, *26*, 522–538. [CrossRef]
- 6. Cardona, C.; Martin, C.; Salterain, A.; Castro, A.; Martin, A.; Ayesa, A. New software application for river quality prediction based on RWQM1. *Env. Model. Softw.* **2011**, *26*, 973–979. [CrossRef]
- 7. Ceccaroni, L.; Velickovski, F.; Blaas, M.; Wernand, M.R.; Blauw, A.; Subirats, L. Artificial intelligence and earth observation to explore water quality in the Wadden Sea. *Earth Observ. Open Sci. Innov.* **2018**, *15*, 311–320.
- 8. Wang, P.; Yao, J.; Wang, G.; Hao, F.; Shrestha, S.; Xue, B.; Xie, G.; Peng, Y. Exploring the application of artificial intelligence technology for identification of water pollution characteristics and tracing the source of water quality pollutants. *Sci. Total Environ.* **2019**, *693*, 133440. [CrossRef]
- 9. Chatterjee, S.; Sarkar, S.; Dey, N.; Ashour, A.S.; Sen, S.; Hassanien, A.E. Application of cuckoo search in water quality prediction using artificial neural network. *Int. J. Comput. Intell. Stud.* **2017**, *6*, 229–244. [CrossRef]
- Dashamiri, S.; Ghaedi, M.; Asfaram, A.; Zare, F.; Wang, S. Multi-response optimization of ultrasound assisted competitive adsorption of dyes onto Cu(OH)<sub>2</sub>-nanoparticle loaded activated carbon: Central composite design. *Ultrason. Sonochem.* 2017, 34, 343–353. [CrossRef] [PubMed]
- 11. Dragatogiannis, D.A.; Perivoliotis, D.K.; Karagiovanaki, S.; Zoumpoulakis, L.; Charitidis, C.A. Effect of magnetite particle loading on mechanical and strain sensing properties of polyester composites. *Meccanica* **2016**, *51*, 693–705. [CrossRef]

Water 2023, 15, 3293 23 of 24

12. El Din, E.S.; Zhang, Y. Improving the accuracy of extracting surface water quality levels (Swqls) using remote sensing and artificial neural network: A case study in the saint john river, canada. International archives of the photogrammetry. *Remote Sens. Spat. Inf. Sci.* **2017**, XLII-4/W4, 245–249.

- 13. Elkiran, G.; Nourani, V.; Abba, S. Multi-step ahead modeling of river water quality parameters using ensemble artificial intelligence-based approach. *J. Hydrol.* **2019**, 577, 123962. [CrossRef]
- 14. Guo, X.; Fu, Y.; Hong, D.; Yu, B.; He, H.; Wang, Q.; Xing, L.; Xue, X. High-efficiency sono-solar-induced degradation of organic dye by the piezo-phototronic/photocatalytic coupling effect of FeS/ZnO nanoarrays. *Nanotechnology* **2016**, *27*, 375704–375714. [CrossRef]
- 15. Halpenny, E.A. Pro-environmental behaviors and park visitors: The effect of place attachment. *J. Environ. Psychol.* **2010**, *30*, 409–421. [CrossRef]
- 16. Hameed, M.; Sharqi, S.S.; Yaseen, Z.M.; Afan, H.A.; Hussain, A.; Elshafie, A. Application of artificial intelligence (AI) techniques in water quality index prediction: A case study in tropical region, Malaysia. *Neural Comput. Appl.* **2017**, *28*, 893–905. [CrossRef]
- 17. National Research Council. Ground Water Vulnerability Assessment: Contamination Potential under Conditions of Uncertainty. Committee on Techniques for Assessing Ground Water Vulnerability; National Academy Press: Washington, DC, USA, 1993; p. 179.
- 18. Harvey, D. Modern Analytical Chemistry; McGraw-Hill Higher Education: New York, NY, USA, 2000.
- 19. Hosseini, M.; Vaezi, Z.; Ganjali, M.R.; Faridbod, F.; Abkenar, S.D.; Alizadeh, K.; Salavati-Niasari, M. Fluorescence "turn-on" chemo sensor for the selective detection of zinc ion based on Schiff-base derivative. *Spectrochim. Acta Part A Mol. Biomol. Spectrosc.* **2010**, 75, 978–982. [CrossRef]
- 20. Yaroshenko, I.; Kirsanov, D.; Marjanovic, M.; Lieberzeit, P.A.; Korostyn-ska, O.; Mason, A.; Frau, I.; Legin, A. Real-Time Water Quality Monitoring with Chemical Sensors. *Sensors* **2020**, 20, 3432. [CrossRef] [PubMed]
- 21. Ighalo, J.O.; Adeniyi, A.G.; Marques, G. Artificial intelligence for surface water quality monitoring and assessment: A systematic literature analysis. *Model. Earth Syst. Environ.* **2021**, *7*, 669–681. [CrossRef]
- 22. Tung, T.M.; Yaseen, Z.M. A survey on river water quality modelling using artificial intelligence models: 2000–2020. *J. Hydrol.* **2020**, *585*, 124670.
- 23. Kai, X.; Qiu, X.; Wang, Y.; Zhang, W.; Yin, J. The water environment carrying capacity of the Aiyi river based on artificial neural networks. *Pol. J. Environ. Stud.* **2020**, 29, 131–139. [CrossRef] [PubMed]
- 24. Kayode, O.O.; Muthu Krishna, V.K. Assessment of some existing water quality models. *Nat. Environ. Pollut. Technol.* **2018**, 17, 939–948.
- 25. Kempegowda, R.G.; Malingappa, P. A binder less, covalently bulk modified electro-chemical sensor: Application to simultaneous determination of lead and cadmium at trace level. *Anal Chim Actas* **2012**, *30*, 9–17. [CrossRef] [PubMed]
- Lazanas, A.C.; Tsirka, K.; Paipetis, A.S.; Prodromidis, M.I. 2D bismuthene/graphene modified electrodes for the ultra-sensitive stripping voltammetric determination of lead and cadmium. *Electrochim. Acta* 2020, 336, 135726. [CrossRef]
- 27. Khodadoust, S.; Kouri, N.C.; Talebiyanpoor, M.S.; Deris, J.; Pebdani, A.A. Design of an optically stable pH sensor based on immobilization of Giemsa on triacetylcellulose membrane. *Mater. Sci. Eng. C* **2015**, *57*, 304–308. [CrossRef]
- 28. Zhu, R.; Wang, X.; Panther, J.G.; Wang, Q.; Chakir, S.; Ding, Y.; Huang, Y.; Wang, H. Micro/nanostructured MgO hollow spheres with selective adsorption performance and their application for fluoride monitoring in water. *Sep. Purif. Technol.* **2022**, 299, 121703. [CrossRef]
- 29. Li, J.; Li, X.; Yang, R.; Qu, L.; de B Harrington, P. A sensitive electrochemical chlorophenols sensor based on nanocomposite of ZnSe quantum dots and cetyltrimethylammonium bromide. *Anal. Chim. Acta* **2013**, *804*, 76–83. [CrossRef] [PubMed]
- 30. Lin, H.; Wu, Z.; Jia, Y.; Li, W.; Zheng, R.-K.; Luo, H. Piezoelectrically induced mechano-catalytic effect for degradation of dye wastewater through vibrating Pb (Zr0.52Ti0.48)O<sub>3</sub> fibres. *Appl. Phys. Lett.* **2014**, 104, 162907. [CrossRef]
- 31. Mesch, G.S.; Manor, O. Socialties, environmental perceptions, and local attachment. Environ. Behav. 1998, 30, 504–519. [CrossRef]
- 32. Miao, Y.; Ouyang, L.; Zhou, S.; Xu, L.; Yang, Z.; Xiao, M.; Ouyang, R. Biosensors and bioelectronics electrocatalysis and electroanalysis of nickel, its oxides, hydroxides and oxyhydroxides toward small molecules. *Biosens. Bioelectron.* **2014**, *53*, 428–439. [CrossRef]
- 33. Miyako, E.; Pichon, B.P.; Menard-Moyon, C.; Vacchi, I.A.; Lefevre, C.; Begin-Colin, S.; Bianco, A. Design, synthesis, characterization and properties of magnetic nano-particle-nanocarbon hybrids. *Carbon* **2016**, *96*, 49–56. [CrossRef]
- 34. Munhoven, G. Mathemathics of the total alkalinity pH equation pathway to robust and universal solution algorithms: The Solve SAPHE package v1.0.1. *Geochem. Model* **2013**, *6*, 1367–1388.
- 35. Andrew, N.; Simon, J.T.; Kirill, V.H.; Simon, J.S. A non-invasive airborne wave monitor. Flow Meas. Instrum. 2013, 34, 118–126.
- 36. Abdullah, A.; Ramli, S.; Mamat, N.H.; Khan, S.; Gomes, C. Chemical and Biosensor Technologies for Wastewater Quality Management. *Chem. Biosens. Technol.* **2017**, *1*, 1–10.
- 37. Noroozifar, M.; Khorasani-Motlagh, M.; Taheri, A. Determination of cyanide in wastewaters using modified glassy carbon electrode with immobilized silver hexacyanoferrate nanoparticles on multiwall carbon nanotube. *J. Hazard. Mater.* **2011**, *185*, 255–261. [CrossRef] [PubMed]
- 38. Pavlis, M.; Cummins, E.; McDonnell, K. Groundwater vulnerability assessment of plant protection products: A review. *Hum. Ecol. Risk. Assess.* **2010**, *16*, 621–650. [CrossRef]
- 39. Liu, J.; Wang, X.; Zhao, Y.; Xu, Y.; Pan, Y.; Feng, S.; Liu, J.; Huang, X.; Wang, H. NH<sub>3</sub> plasma functionalization of UiO-66-NH2 for highly enhanced selective fluorescence detection of u (vi) in water. *Anal. Chem.* **2022**, *94*, 10091–10100. [CrossRef]

Water 2023, 15, 3293 24 of 24

40. Ramkisson, H.; Smith, L.D.G.; Weiler, B. Testing the dimensionality of place attachment and its relationships with place satisfaction and pro-environmental behavious: A structural equation approach. *Tour. Manag.* **2013**, *36*, 552–566. [CrossRef]

- 41. WHO. Guidelines for Drinking Water Quality, 4th ed.; WHO: Geneva, Switzerland, 2011.
- 42. Roy, R. An introduction to water quality analysis. ESSENCE Int. J. Env. Rehab. Conserv. 2019, 9, 94–100. [CrossRef]
- 43. Asadi, P.; Hosseini, S.M.; Ataie-Ashtiani, B.; Simmons, C.T. Fuzzy vulnerability mapping of urban groundwater systems to nitrate contamination. *Environ. Model. Softw.* **2017**, *96*, 146–157. [CrossRef]
- 44. Shweta, T.; Bhavtosh, S.; Prashant, S.; Rajendra, D. Water Quality assessment in terms of Water Quality Index. *Am. J. Water Resour.* **2013**, *1*, 34–38.
- 45. Wang, Q.; Li, S.; Jia, P.; Qi, C.; Ding, F. A review of surface water quality models. Sci. World J. 2013, 2013, 231768. [CrossRef]
- 46. Bartram, J.; Ballance, R.; World Health Organization; United Nations Environment Programme. *Water Quality Monitoring:* A Practical Guide to the Design and Implementation of Freshwater Quality Studies and Monitoring Programmes; WHO Guidelines; WHO: Geneva, Switzerland, 1996.
- 47. Yetilmezsoy, K.; Ozkaya, B.; Cakmakci, M. Artificial intelligence-based prediction models for environmental engineering. *Neural Netw. World* **2011**, 21, 193. [CrossRef]
- 48. Zhang, G.; Wan, X.; Dong, Y.; Li, W.; Wu, L.; Pei, H.; Yao, Y. Facile fabrication of a cost-effective, water-soluble, and electrosynthesized poly(9-aminofluorene) fluorescent sensor for the selective and sensitive detection of Fe (III) and inorganic phosphates. *Sens. Actuators B Chem.* **2012**, 171–172, 786–794. [CrossRef]
- 49. Zhu, S.; Heddam, S. Prediction of dissolved oxygen in urban rivers at the Three Gorges Reservoir, China: Extreme learning machines (ELM) versus artificial neural network (ANN). *Water Qual. Res. J.* **2020**, *55*, 106–118. [CrossRef]

**Disclaimer/Publisher's Note:** The statements, opinions and data contained in all publications are solely those of the individual author(s) and contributor(s) and not of MDPI and/or the editor(s). MDPI and/or the editor(s) disclaim responsibility for any injury to people or property resulting from any ideas, methods, instructions or products referred to in the content.